LCFF Budget Overview for Parents Template

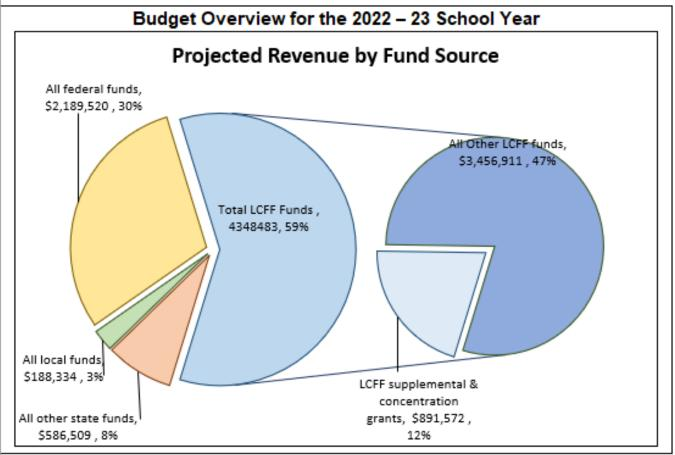
Local Educational Agency (LEA) Name: Sacramento Charter High School

CDS Code: 34-67439-0102038

School Year: 2022 - 23

LEA contact information: Nicole Michalik, 916-649-7900, nmichalik_contractor@sthopepublicschools.org

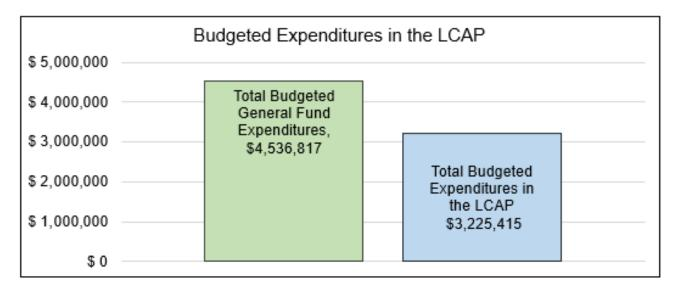
School districts receive funding from different sources: state funds under the Local Control Funding Formula (LCFF), other state funds, local funds, and federal funds. LCFF funds include a base level of funding for all LEAs and extra funding - called "supplemental and concentration" grants - to LEAs based on the enrollment of high needs students (foster youth, English learners, and low-income students).



This chart shows the total general purpose revenue Sacramento Charter High School expects to receive in the coming year from all sources.

The text description for the above chart is as follows: The total revenue projected for Sacramento Charter High School is \$7,312,846.00, of which \$4,348,483.00 is Local Control Funding Formula (LCFF), \$586,509.00 is other state funds, \$188,334.00 is local funds, and \$2,189,520.00 is federal funds. Of the \$4,348,483.00 in LCFF Funds, \$891,572.00 is generated based on the enrollment of high needs students (foster youth, English learner, and low-income students).

The LCFF gives school districts more flexibility in deciding how to use state funds. In exchange, school districts must work with parents, educators, students, and the community to develop a Local Control and Accountability Plan (LCAP) that shows how they will use these funds to serve students.



This chart provides a quick summary of how much Sacramento Charter High School plans to spend for 2022 – 23. It shows how much of the total is tied to planned actions and services in the LCAP.

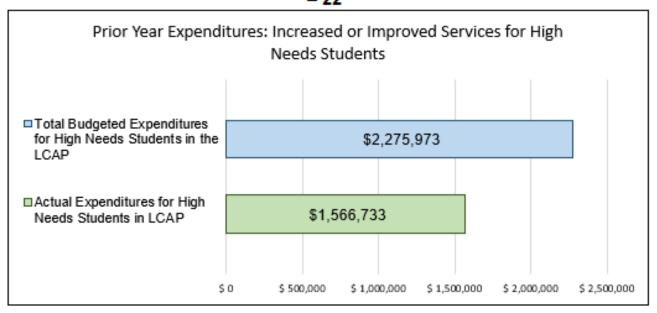
The text description of the above chart is as follows: Sacramento Charter High School plans to spend \$4,536,817.00 for the 2022 – 23 school year. Of that amount, \$3,225,415.00 is tied to actions/services in the LCAP and \$1,311,402.00 is not included in the LCAP. The budgeted expenditures that are not included in the LCAP will be used for the following:

General Fund expenditures for the 2022-23 school year are allcoated to statndard expenses necessary to operate the school. Including but not limited to additional staffing, rent, utilities, internet, materials and supplies.

Increased or Improved Services for High Needs Students in the LCAP for the 2022 – 23 School Year

In 2022 – 23, Sacramento Charter High School is projecting it will receive \$891,572.00 based on the enrollment of foster youth, English learner, and low-income students. Sacramento Charter High School must describe how it intends to increase or improve services for high needs students in the LCAP. Sacramento Charter High School plans to spend \$900,152.00 towards meeting this requirement, as described in the LCAP.

Update on Increased or Improved Services for High Needs Students in 2021 - 22



This chart compares what Sacramento Charter High School budgeted last year in the LCAP for actions and services that contribute to increasing or improving services for high needs students with what Sacramento Charter High School estimates it has spent on actions and services that contribute to increasing or improving services for high needs students in the current year.

The text description of the above chart is as follows: In 2021 – 22, Sacramento Charter High School's LCAP budgeted \$2,275,973.00 for planned actions to increase or improve services for high needs students. Sacramento Charter High School actually spent \$1,566,733.00 for actions to increase or improve services for high needs students in 2021 – 22. The difference between the budgeted and actual expenditures of \$709,240.00 had the following impact on Sacramento Charter High School's ability to increase or improve services for high needs students.

The initial 2021-22 budget was adjusted based on the additional funding provided from many sources in response to COVID19. To ensure the school used these limited funding sources within the time frame required for expenditure, some LCAP/SPSA goals were better addressed using these one-time funding sources (i.e., Dean Team and teacher/administrator salary and benefits).

Supplement to the Annual Update to the 2021–22 Local Control and Accountability Plan

Local Educational Agency (LEA) Name	Contact Name and Title	Email and Phone
Sacramento Charter High School	Nicole M. Michalik Ph.D Data and Accountability Contractor	nmichalik_contractor@sthopepublicschools.org 916-649-7800

California's 2021–22 Budget Act, the federal American Rescue Plan Act of 2021, and other state and federal relief acts have provided local educational agencies (LEAs) with a significant increase in funding to support students, teachers, staff, and their communities in recovering from the COVID-19 pandemic and to address the impacts of distance learning on students. The following is a one-time mid-year report to the local governing board or body and educational partners related to engagement on, and implementation of, these Acts.

A description of how and when the LEA engaged, or plans to engage, its educational partners on the use of funds provided through the Budget Act of 2021 that were not included in the 2021–22 Local Control and Accountability Plan (LCAP).

Sacramento Charter High School (Sac High) school leaders have ongoing discussions with board members, employees, parents, and education partners regarding plans for the use of funds, and held separate discussions for funds provided through the Budget Act of 2021 as required. These discussions were done both informally (parent meetings, emails, discussions at school events, etc.) and formally (public comment and board meetings, discussions and school site council meetings, etc.). In addition, Sac High gathers feedback from teachers and other community members to gain an understanding of school and student needs.

As specifically required for the Expanded Learning Opportunities Grant, a plan was developed with the input of educational partners, including:

- 1. The school leadership team through meetings
- 2. The Sac High Schoolsite Council at a public meeting to review the plan and gather feedback
- 3. The larger Sac High community through publication of the proposed plan on the schools' websites with a process to provide feedback to the school
- 4. Sac High families through the weekly newsletter explaining how families could review and provide feedback on the plan

Sac High is currently in the process of developing the Expanded Learning Opportunity Program (ELOP) and the A–G Completion Improvement Grant Program plan and will engage all educational partners to identify needs and appropriate uses for funds, particularly as required by legislation.

A description of how the LEA used, or plans to use, the additional concentration grant add-on funding it received to increase the number of staff who provide direct services to students on school campuses with an enrollment of students who are low-income, English learners, and/or foster youth that is greater than 55 percent.

Sac High will use the additional concentration grant add-on funding it received to increase the number of staff who provide direct services to students as follows:

Sac High has hired a full-time student services coordinator to work directly with students in need of additional academic and behavioral supports. The school currently wants to hire additional teaching assistants to provide direct support in the classroom.

Sac High is currently developing the plan to useA–G Completion Improvement Grant Program funds, but will use the funds to expand the staffing model to provide direct services to students 1) to align with the school's mission, vision and culture and 2) to align with legislative requirements for the funding source.

A description of how and when the LEA engaged its educational partners on the use of one-time federal funds received that are intended to support recovery from the COVID-19 pandemic and the impacts of distance learning on pupils.

Sac High school leaders maintain ongoing discussions with board members, employees, parents, and education partners regarding plans for the use of funds, and held separate discussions for federal funds as required. These discussions were done both informally (parent meetings, emails, discussions at school events, etc) and formally (public comment and board meetings, discussions and school site council meetings, etc.). In addition, Sac High gathers feedback from teachers and other community members to gain an understanding of school and student needs.

In creating the ESSER III plan, Sac High engaged it's partners as follows:

- 1. Discussed the funding during leadership team meeting
- 2. Shared with School Site Council for review and feedback
- 3. Publicly posted on school website with a process to provide feedback
- 4. Families were informed of opportunity to review and provide feedback via weekly newsletter
- 5. Presented to Board

* To address potential language barriers SHPS will ensure a translator is present for school site council meetings upon request. Note that St. HOPE Public Schools does not meet the minimum number of English language learners that requires the school to have an English Learner Advisory Committee (ELAC).

As a result of our ongoing discussions with the school site council and community members, we understood that there was a desire to increase staffing capacity to support student social and emotional well-being. We determined this could be done through new positions, or the continuation of positions originally paid for with CARES Act money. In addition, based on feedback from teachers and other community members we understood that there was a desire and need to invest in additional English Language Arts resources to differentiate instruction and support students based on their individual reading levels, as such we determined to use these funds to purchase additional ELA instructional materials.

A description of how the LEA is implementing the federal American Rescue Plan Act and federal Elementary and Secondary School Emergency Relief expenditure plan, and the successes and challenges experienced during implementation.

Sac High created the ESSER III Expenditure Plant to address three different areas and implementing the plan in to address the following areas:

1. Strategies for Continuous and Safe In-Person Learning

The school has purchased and will continue to purchase additional PPE, cleaning supplies, testing supplies and materials to support quarantine students and teachers.

2. Addressing the Impact of Lost Instructional Time

The school has implemented Saturday schools and will expand the 2022 summer school opportunities for identified students. Additional Teacher Assistants were hired in response to COVID19 during initial stimulus funding, using CARES Act, Expanded Learning Opportunity funds and In-person Learning Funds. TAs provide additional support within classrooms to decrease the student to staff ratio. In addition, the school hired a school psychologist and education specialist to address the unique needs of the special education student population and ESSER III funds will be used to ensure continued employment of these staff members.

3. Use of Any Remaining Funds

The remainder of the funds have been and will continue to be used to support the other activities that have been impacted by COVID19 and ensure continuity of services and staffing. This includes: maintaining current teacher salaries, normal supplies and maintenance of the school facilities, equipment for students and teachers such as computers, projectors and other equipment necessary in the classroom.

Sac High has not experienced any successes or challenges yet as the school has not expended any funds out of ESSER III to date. The school plans to utilize the funds in the future after other one-time funding sources have been used. This will allow the school to sustain the new structures and positions that are put in place. Generally speaking, staffing shortages continue to be an

obstacle. Sac High is a mission focused organization and it is difficult to find ample quality candidates to consider for hire. Hiring decisions are not made lightly given we have an obligation to provide our scholars and families and current staff with the very best.

A description of how the LEA is using its fiscal resources received for the 2021–22 school year in a manner that is consistent with the applicable plans and is aligned with the LEA's 2021–22 LCAP and Annual Update.

Sac High is using its fiscal resources received in the 2021-22 school year in accordance with the plans the school developed. Scholar, staff and family safety is a high priority to ensure that scholars are educated consistently in the classroom with qualified teachers in place. St. HOPE Public Schools has several staff engaged in maintaining health and safety at the site level with regards to students and staff including, ensuring PPE and testing supplies are adequate and maintaining facilities to ensure cleaning and sanitizing are done regularly. Additional funding has supplemented general funds to assist in these areas. Within the LCAP, the school identified expanding learning opportunities as an additional strategy to support struggling students and ESSER III funds have allowed the school to expand those opportunities as learning loss mitigation will be an issue for years to come. And finally, the ongoing pandemic has brought out new issues that were originally identified - additional technologies, additional materials (i.e., for students who are at home quarantined but need to continue learning) and the ongoing price increases of items such as this have been offset by the additional funding.

SACRAMENTO CHARTER HIGH SCHOOL - LCAP/SPSA Evaluation 2021-22

GOAL 1: Provide all scholars with access to a high quality education that puts them on the path to and through college.

- LCFF priority 1: Basic services or basic conditions at schools
- LCFF priority 2: Implementation of state academic standards
- LCFF priority 4: Student achievement
- LCFF priority 5: Student engagement
- LCFF priority 7: Access to a broad course of study
- LCFF priority 8: Outcomes in a broad course of study

Strategies/Activities	Progress	Expenditures
 Common core curriculum creation Evaluate and adjust benchmarks to continue to improve alignment Assess curriculum, identify gaps & develop/order new curriculum as needed Curriculum Leads Weekly lesson plan feedback and co-planning sessions to support teachers with their curriculum development 	Sac High continues to evaluate and adjust it's benchmarks to improve alignment, while assessing curriculum. Curriculum leads work with teachers in this area. Professional development often focuses on mankind data driven decisions. In addition, co-planning occurs during teacher prep time.	Teacher and administrator salaries/benefits budgeted general fund = \$1,828,676 Expenditures through December 2021 = \$1,259,635
 Professional development At Sac High we have 21 professional development days built into our school calendar and hold weekly professional development sessions. We offer on-going, differentiated professional learning including department, grade-level and school site collaboration, peer observations, training and job-embedded coaching aligned to our teacher evaluation-based planning, instructional execution, assessment, classroom culture, and leadership development. Provide teachers with training and support in specific content areas, working with different student populations (i.e., EL students) and use of technology Work in specialized departments to provide professional development specific to content area Coaching/feedback for teachers- weekly lesson plan feedback, a weekly to biweekly observation/debrief 	Sac High has a year-long PD calendar with 21 full days of PD in addition to weekly PD sessions. Coaches and site leaders provide weekly observations and feedback. New teachers participated in the additional PD days prior to the start of school.	Title II budgeted = \$17,697 Title II to December 2021 = \$34,298

 cycle consisting of an instructional coach observing a teacher and then meeting with the teacher to review samples of student work, reflect on the lesson and identify 1-2 key next steps to better support scholars and to improve teacher performance. Teacher's new to St. HOPE participate in three days of New Teacher Professional Development before the start of the school year to specifically provide differentiated support and PD to set up our new teachers for a successful school year. 		
 Ongoing data analysis Ongoing data analysis of benchmark data to adjust instruction based on students results Track and reflect on student achievement data at least quarterly Track and reflect on EL and reclassified fluent English proficient (RFEP) student progress 	Sac High analyzes and reflects on benchmark data quarterly in its regular PD sessions as well as more frequent data reflections (i.e., daily exit tickets and followup, unit assessments). EL progress is monitored by the SHPS EL coordinator regularly in addition to teacher monitoring in cohorted courses.	
 Inclusion Model Ensure special education, 504, EL students receive additional support as necessary using an Inclusion model in core content classes Co-teaching model 	SHPS continues its inclusion model whereby students with special needs, including English Learners, are placed in sections with additional support in the form of co-teachers (teaching assistants). In addition, the school utilizez SSTs to identify students who may need additional support.	Title I budgeted = \$190,209 Title I to December 2021 = \$31,794 General Fund budgeted special education team = \$183,961 Expenditures through December 2021 = \$0 (reallocate to special education fund sources)
 Create process to monitor IEP goals Create a process to track and monitor the progress on identified IEP goals for students with disabilities 	Co-teachers assist education specialists in monitoring IEP goals and update 'report cards' for these students outlining their progress on individual goals every quarter.	
 Teacher assignments Establish a process between Site Leads + School Counselors + HR Credentialing Point Person to review master schedule and teacher assignments by July of each year. 	SHPS leaders met prior to the school year to review teacher placement in courses on the master schedule versus teacher credentials. One teacher was determined to meet the requirements to teach outside of their	

 For vacancies complete extensive recruitment efforts to hire a credentialed teacher who is not misassigned including Post the position Reach out to partners Prior to the start of the school year, seek board approval for any teacher misassignments that are deemed an effective fit despite being a misassignment. 	credential area with Board of Directors approval (local assignment option). SHPS continues to employ multiple avenues to fill staff vacancies.	
 Graduates Full-time college coordinator to assist scholars in all aspects of the college-going process (i.e., FAFSA, college applications) Full-time academic counselor College-focused advisory model (refine/revise as necessary) Hold annual signing day, have college counselors visit campus and meet with students, and college campus visits for all grade levels Continue partnership with MicroCollege 	Sac High employs a full-time college counselor and a full-time academic counselor. The advisory model is continually revised as necessary and is very focused on college-going. MicroCollege was not instituted for 2021-22 as the program is no longer available.	General fund = \$65,000 Expenditures through December 2021 = \$33,010
 Extended learning time Summer school Intercession (fall, winter, spring) Teachers and staff spend MORE TIME in professional development and collaborative planning sessions in order to be optimally prepared for time in front of scholars so that they are maximizing bell to bell instruction. 	Summer school is planned for summer 2022. The school has not offered intercession so far in 2021-22 as there was no need to do this in fall or winter.	General fund budgeted = \$60,000 Expenditures through December 2021= \$0 (\$14,000 reallocated to Expanded Learning Opportunities)

GOAL 2: Ensure all scholars are educated in learning environments that are clean, healthy and safe. LCFF priority 1: Basic services or basic conditions at schools LCFF priority 6: School Climate

Strategies/Activities	Progress	Expenditures
 Safety drills Train staff and teachers to carry out mandated safety drills Review Comprehensive School Safety Plan at least annually with school leaders and other staff as applicable Carry out drills as mandated by state regulations 	Teachers were trained on safety procedures prior to the school year. They have conducted all required safety drills to date and have scheduled drills for the remainder of the year. The SHPS Comprehensive Safety Plan was reviewed by both the PS7 and Sac High schoolsite councils in December 2021 as required by California Education Code.	
 Cleanliness/disinfecting Ensure maintenance team properly cleans/disinfects the campus as required by health regulation (COVID-19) 	Sac High purchased additional PPE and clearing supplies using supplementary federal funds received due to COVID19. A regular schedule for cleaning and disinfecting has been in place since spring 2020 and adjusted as necessary based on health regulations.	Funding from ESSER funds for re-opening (PPE, supplies) budgeted = \$5239 GEER Expenditures through December 2021= \$5,979
 Facility maintenance Submit and track maintenance tickets submitted to Sacramento City Unified School District (SCUSD) to fix onsite issues Work with onsite SCUSD facilities staff to ensure the facility is in good condition 	Sac High Site Lead and Office Managers manage the process of submitting facilities tickets on behalf of school sites to our contracted Facilities Manager who oversees our SCUSD Plant Manager. St. HOPE Public Schools Executive Assistant oversees ticket submissions and consistently follows up on behalf of the schools in an effort to ensure timely responses. Superintendent holds biweekly meetings with the Facilities Manager to review ongoing open tickets.	
 Dean team Continue Campus Dean Team to strengthen culture and implementation of school policies 	Sac High reviews its discipline data weekly. The school hired a full-time student services coordinator to work with individual students	General fund dean salaries/benefits = \$382,297

 and procedures. Implement school procedures and policies with fidelity (attendance, behavior, dress code). Review discipline data quarterly 	on behavior, attendance and academic needs.	Expenditures through December 2021= \$91,642
 Build school culture Hold school orientations, parent engagement events (i.e., Back to School Night, Literacy Night, STEM Night, Art Night, Parent Conferences, AP Night, Graduation) Maintain, and revise as necessary Culture Week and the advisory program (to be college focused) Utilize school leadership body (Senate) to maintain positive school culture and community through student events and weekly announcement videos. 	The school continues to build school culture through multiple family engagement opportunities such as Back to School Night and parent conferences. A full-time student services coordinator was hired to work with individual students towards creating a positive school culture.	
 Reset and reteach schoolwide expectations and routines Reteach campus wide procedures to teachers, staff and scholars during professional development, school culture week, advisory Reset expectations for all stakeholders when back to full in-person instruction Implement school procedures and policies with fidelity (attendance, behavior, dress code). 	Significant time has been spent resetting and reteaching schoolwide expectations. This was done at the orientation for families and the open house specifically and is ongoing at sites as necessary.	

GOAL 3: Build a strong sense of community through frequent, transparent communication with families and ample opportunities for families to engage and support their children's education.
 LCFF priority 3: Parental Involvement and Family Engagement

Strategies/Activities	Progress	Expenditures
 Parent/family engagement events Orientations, Back to School Nights, other parent events such as STEM Night, Literacy Night, Parent Conferences, Art Night, AP Night 	The school continues to build school culture through multiple family engagement opportunities such as Back to School Night, parent conferences and award ceremonies.	
 Ongoing communication with families Weekly newsletter or other communication Student information system parent portal Autocalls/emails for school updates and announcements 	The school has a weekly newsletter, the weekly communication folders, ongoing communication through various systems. In addition, a monthly SHPS-wide newsletter is produced by admissions highlighting what schools are doing, upcoming events for all schools, and current data (i.e., college acceptances).	SIS and other systems - general fund = \$19,457 Expenditures through December 2021 = \$9,202
Parent inputAnnual parent surveyParent focus groups	Parent input is formally gathered through regular schoolsite council meetings which are ongoing throughout the year and will be gathered in the upcoming (4th quarter) parent survey. Informal parent input is gathered regularly by teachers and staff on an ongoing basis.	

GOAL 4: Provide scholars with ample and varied opportunities to engage in the school community.
LCFF priority 6: School climate

Strategies/Activities	Progress	Expenditures
 Track participation Create a system to track participation in clubs in addition to sports 	Created a system of tracking daily participation of scholars in all clubs and sports.	
 Expand opportunities Expand opportunities for scholars to participate in clubs and other activities on campus Utilize homeroom/advisory to promote opportunities Partner with outside organizations 	Brought our After School Program, Dragon Academy, in-house in order to increase the quality of after school offerings and to ensure they are aligned to our scholars passions and interests. Have offered a variety of clubs this year such as weight lifting, gardening, cooking, art, dance, etc. We continue to vet outside organizations and add effective, engaging offerings to our programming.	
 Addressing the needs of homeless scholars Identify and train a homeless liaison to carry out requirements to address the needs of homeless scholars Offer support for homeless students to ensure they can attend school regularly (i.e., uniform assistance, bus passes) 	The school has worked to ensure homeless students are able to participate in afterschool programs through better communication with families. The homeless liaison assists students in obtaining additional supplies and uniforms as necessary.	Title I = \$1,000 Expenditures through December 2021 = (none to date, will be reallocated from general fund as necessary)

GOAL 5: Build a high performing organization that is financially sustainable and recognized as a leader in public education locally and statewide.
LCFF priority: none

Strategies/Activities	Progress	Expenditures
 Institute and revise strategies to maintain high attendance Adhere to attendance policy Continue to refine the attendance incentive system Continue to track and report student progress more often during school year including: monthly attendance audit, biweekly chronic absenteeism review, daily individual student review as necessary 	Hired a student services coordinator to work directly with students in need of additional behavior, attendance and academic supports. Created and implemented an attendance challenge to positively highlight and incentivize school attendance. Consistent communication home regarding school attendance. Review attendance data on a biweekly basis.	Office Staff - general fund = \$123,383 Expenditures through December 2021 = \$77,635
 Manage operations and fiscal reporting to obtain an acceptable audit for Sac High at the end of each fiscal year Implement sound fiscal policies and controls Allocate sufficient funds for all programmatic and operational expenses 	Ongoing	SHPS finance and operations services - General fund = \$1,154,307 Expenditures through December 2021 = \$278,877

Instructions for the Supplement to the Annual Update for the 2021–22 Local Control and Accountability Plan Year

For additional questions or technical assistance related to the completion of the Supplement to the Annual Update to the 2021–22 Local Control and Accountability Plan (LCAP), please contact the local county office of education (COE), or the California Department of Education's (CDE's) Local Agency Systems Support Office, by phone at 916-319-0809 or by email at <u>lcff@cde.ca.gov</u>.

Introduction

California's 2021–22 Budget Act, the federal American Rescue Plan Act of 2021, and other state and federal relief acts have provided local educational agencies (LEAs) with a significant increase in funding to support students, teachers, staff, and their communities in recovering from the COVID-19 pandemic and to address the impacts of distance learning on students. Section 124(e) of Assembly Bill 130 requires LEAs to present an update on the Annual Update to the 2021–22 LCAP and Budget Overview for Parents on or before February 28, 2022, at a regularly scheduled meeting of the governing board or body of the LEA. At this meeting, the LEA must include all of the following:

- The Supplement to the Annual Update for the 2021–22 LCAP (2021–22 Supplement);
- All available mid-year outcome data related to metrics identified in the 2021–22 LCAP; and
- Mid-year expenditure and implementation data on all actions identified in the 2021–22 LCAP.

When reporting available mid-year outcome, expenditure, and implementation data, LEAs have flexibility to provide this information as best suits the local context, provided that it is succinct and contains a level of detail that is meaningful and accessible for the LEA's educational partners.

The 2021–22 Supplement is considered part of the 2022–23 LCAP for the purposes of adoption, review, and approval, and must be included with the LCAP as follows:

- The 2022–23 Budget Overview for Parents
- The 2021–22 Supplement
- The 2022–23 LCAP
- The Action Tables for the 2022–23 LCAP
- The Instructions for the LCAP Template

As such, the 2021–22 Supplement will be submitted for review and approval as part of the LEA's 2022–23 LCAP.

Instructions

Respond to the following prompts, as required. In responding to these prompts, LEAs must, to the greatest extent practicable, provide succinct responses that contain a level of detail that will be meaningful and accessible for the LEA's educational partners and the broader public and must, to the greatest extent practicable, use language that is understandable and accessible to parents.

In responding to these prompts, the LEA has flexibility to reference information provided in other planning documents. An LEA that chooses to reference information provided in other planning documents must identify the plan(s) being referenced, where the plan(s) are located (such as a link to a web page), and where in the plan the information being referenced may be found.

Prompt 1: "A description of how and when the LEA engaged, or plans to engage, its educational partners on the use of funds provided through the Budget Act of 2021 that were not included in the 2021–22 Local Control and Accountability Plan (LCAP)."

In general, LEAs have flexibility in deciding what funds are included in the LCAP and to what extent those funds are included. If the LEA received funding through the Budget Act of 2021 that it would have typically included within its LCAP, identify the funds provided in the Budget Act of 2021 that were not included in the LCAP and provide a description of how the LEA has engaged its educational partners on the use of funds. If an LEA included the applicable funds in its adopted 2021–22 LCAP, provide this explanation.

Prompt 2: "A description of how LEA used, or plans to use, the concentration grant add-on funding it received to increase the number of staff who provide direct services to students on school campuses with an enrollment of students who are low-income, English learners, and/or foster youth that is greater than 55 percent."

If LEA does not receive a concentration grant or the concentration grant add-on, provide this explanation.

Describe how the LEA is using, or plans to use, the concentration grant add-on funds received consistent with California *Education Code* Section 42238.02, as amended, to increase the number of certificated staff, classified staff, or both, including custodial staff, who provide direct services to students on school campuses with greater than 55 percent unduplicated pupil enrollment, as compared to schools with an enrollment of unduplicated students that is equal to or less than 55 percent.

In the event that the additional concentration grant add-on is not sufficient to increase the number of staff providing direct services to students at a school with an enrollment of unduplicated students that is greater than 55 percent, describe how the LEA is using the funds to retain staff providing direct services to students at a school with an enrollment of unduplicated students that 55 percent.

Prompt 3: "A description of how and when the LEA engaged its educational partners on the use of one-time federal funds received that are intended to support recovery from the COVID-19 pandemic and the impacts of distance learning on pupils."

If the LEA did not receive one-time federal funding to support recovery from the COVID-19 pandemic and the impacts of distance learning on students, provide this explanation.

Describe how and when the LEA engaged its educational partners on the use of one-time federal funds it received that are intended to support recovery from the COVID-19 pandemic and the impacts of distance learning on students. See the COVID-19 Relief Funding Summary Sheet web page (<u>https://www.cde.ca.gov/fg/cr/relieffunds.asp</u>)for a listing of COVID-19 relief funding and the Federal Stimulus Funding web page (<u>https://www.cde.ca.gov/fg/cr/</u>) for additional information on these funds. The LEA is not required to describe engagement that has taken place related to state funds.

Prompt 4: "A description of how the LEA is implementing the federal American Rescue Plan Act and federal Elementary and Secondary School Emergency Relief expenditure plan, and the successes and challenges experienced during implementation."

If an LEA does not receive ESSER III funding, provide this explanation.

Describe the LEA's implementation of its efforts to maintain the health and safety of students, educators, and other staff and ensure the continuity of services, as required by the federal American Rescue Plan Act of 2021, and its implementation of the federal Elementary and Secondary School Emergency Relief (ESSER) expenditure plan to date, including successes and challenges.

Prompt 5: "A description of how the LEA is using its fiscal resources received for the 2021–22 school year in a manner that is consistent with the applicable plans and is aligned with the LEA's 2021–22 LCAP and Annual Update."

Summarize how the LEA is using its fiscal resources received for the 2021–22 school year to implement the requirements of applicable plans in a manner that is aligned with the LEA's 2021–22 LCAP. For purposes of responding to this prompt, "applicable plans" include the Safe Return to In-Person Instruction and Continuity of Services Plan and the ESSER III Expenditure Plan.

California Department of Education November 2021

Local Control and Accountability Plan (combined School Plan for Student Achievement - LCAP/SPSA)

The instructions for completing the Local Control and Accountability Plan (LCAP) follow the template.

Local Educational Agency (LEA) Name	Contact Name and Title	Email and Phone
Secremente Charter High School	Nicole Michalik	nmichalik_contractor@sthopepublicschools.org
Sacramento Charter High School	Data and Accountability Contractor	916-649-7900

Plan Summary 2022-23

General Information

A description of the LEA, its schools, and its students in grades transitional kindergarten–12, as applicable to the LEA.

Sacramento Charter High School (SCHS/Sac High) is a college-prep independent charter school serving grades 9-12. The Sacramento City Unified School District (SCUSD) approved the school's original charter in 2003 and has awarded Sac High five-year renewals since then. Sac High earned WASC accreditation during the first year of operations and has maintained accreditation since.

Approximately 70% of Sac High scholars are eligible for free or reduced-price meals as a part of the National School Lunch Program. The Sac High population is inclusive of scholars with a wide range of talents and abilities. Sac High provides Special Education services and an English Language Development Program to scholars whose native language is other than English.

Sac High's college-going culture is designed to give all scholars the opportunity to be accepted to, attend and ultimately graduate from, a four-year college. Sac High's graduation requirements match the college entry requirements for public universities in California, known as the A-G requirements, to ensure scholars are able to be accepted to in-state institutions.

Sac High has high expectations for academic achievement and conduct that are clearly defined, measurable, and make no excuses based on the background of scholars.

- 1. Scholars will be industrious, critical thinkers demonstrated by their academic success in all content areas.
- 2. Scholars will be lifelong learners who are prepared to attend and be successful at a 4 year college.

3. Scholars will be knowledgeable and effective citizens who demonstrate leadership and interpersonal skills in diverse settings and are committed to serving others.

Reflections: Successes

A description of successes and/or progress based on a review of the California School Dashboard (Dashboard) and local data.

Graduates: 100% of 12th graders enrolled at the end of 2021-22 graduates and graduated UC/CSU eligible having fulfilled the A-G requirements. In addition, 95% of current 12th graders have been accepted to a 4-year college or university. Sac High has a full-time academic advisor, college counselor and student services coordinator to assist scholars in meeting their needs towards on-time graduation and the path to college. In addition, the school worked with scholars to ensure that they are college and career ready by facilitating enrollment in college courses and assisting scholars in meeting the requirements of the State Seal of Biliteracy.

Professional Development: Sac High has 21 professional development (PD) days built into the school calendar and holds weekly professional development sessions. On-going, differentiated professional learning includes: department, grade-level and school site collaboration, peer observations, training and job-embedded coaching aligned to our teacher evaluation-based planning, instructional execution, assessment, classroom culture, and leadership development. Teachers also receive training and support in specific content areas, working with different student populations (i.e., EL scholars) and work in specialized departments to provide professional development specific to the content area. Teachers receive ongoing coaching/feedback including a weekly to biweekly observation/debrief cycle. New teachers participate in three days of New Teacher Professional Development before the start of the school year to set up new teachers for a successful school year.

Focus on student groups: Sac High continued to offer an inclusion model that holds all scholars to high expectations with appropriate levels of differentiated support. Scholars that are identified as a scholar with an IEP or a 504 plan or English Language Learner receive additional support to reach big goals. The special education team implemented a process to quantify the progress of scholars in meeting their IEP goals. The school has a Homeless Liaison to work with scholars that may need additional services. The progress of English Learners and Reclassified Fluent English Proficient (RFEP) scholars was monitored through the school year by a staff member assigned to review and assess progress for these scholars.

Student and family engagement: The school bounced back from the pandemic and offered a number of opportunities for scholars and families to engage in the school community. In addition to events such as Back to School Night and college-going information meetings, the school provided ongoing communication with families through a weekly newsletter. Sac High also increased its athletic and club offerings from the 2020-21 school to give more scholars the opportunity to participate in a wider range of sports and other activities. In addition, Sac High hired a full-time student services coordinator to work with scholars and families on academic, behavioral and attendance challenges.

State testing: 100% of English Learners were assessed on the Summative ELPAC (English Language Proficiency Assessments for California) in May 2022 and the school met the 95% participation rate requirement by administering the CAASPP (California Assessment of Student Performance - ELA and math) and CAST (California Science Test) state assessments.

Reflections: Identified Need

A description of any areas that need significant improvement based on a review of Dashboard and local data, including any areas of low performance and significant performance gaps among student groups on Dashboard indicators, and any steps taken to address those areas.

Attendance: Sac High has seen a decrease in ADA (average daily attendance) from 2020-21 to 2021-22 and an increase in chronic absenteeism. Although chronic absenteeism is not an indicator on the California Dashboard for high schools, school leaders monitor chronic absenteeism on at least a bi-weekly basis to identify scholars that have reached, or are headed towards, an absenteeism rate of 10% or more. In addition, the new student services coordinator focused on scholars with attendance problems to help identify action steps to increase attendance. Sac High is continuing to refine its process for communicating with families to help support them in making attendance a priority.

Teacher Assignments: In 2021-22, Sac High implemented a process to ensure that teachers in the classroom are appropriately credentialed, and if they are not, that those teachers have Board of Directors approval to teach outside of their credential. In 2021-22, the Williams Act became applicable to charter schools and Sac High was identified for monitoring because more than 15% of teachers did not have a clear and valid or preliminary credential. The school has historically employed teachers with appropriate credentials, including teachers in intern programs, but is currently working to increase the number of teachers who have clear and valid or preliminary credentials.

LCAP Highlights

A brief overview of the LCAP, including any key features that should be emphasized.

Sac High's 2022-23 LCAP/SPSA has 5 goals aligned with the LCFF State Priorities:

1. Provide all scholars with access to a high quality education that puts them on the path to and through college.

2. Ensure all scholars are educated in learning environments that are clean, healthy and safe.

3. Build a strong sense of community through frequent, transparents communication with families and provide ample opportunities for families to engage and support their children's education.

4. Provide scholars with ample and varied opportunities to engage in the school community.

5. Build a high performing organization that is financially sustainable and recognized as a leader in public education locally and statewide.

The plan outlines identified actions and activities for the 2022-23 school year with expenditures for Title I and Title II funding, as well as some additional funding sources as applicable to the goals. This is a 1-year plan.

<u>Title I Schoolwide Program</u> - Schoolwide programs address the educational needs of children living in impoverished communities with comprehensive strategies for improving the whole school so every scholar achieves high levels of academic proficiency. California *Education Code* 64001 and the Every Student Succeeds Act (ESSA) requires schools that receive federal funds through the ConApp to consolidate all school planning requirements into the SPSA (School Plan for Student Achievement). Single school districts and charter schools may use the local control and accountability plan (LCAP) to serve as the SPSA, provided that the local control and accountability plan (to serve as the SPSA, provided that the local control and accountability plan meets federal school planning requirements and the educational partner requirements in subdivision (a) of Section 52062, and is adopted at a public hearing pursuant to Section 52062 or 47606.5, as applicable.

Comprehensive Support and Improvement

An LEA with a school or schools eligible for comprehensive support and improvement must respond to the following prompts.

Schools Identified

A list of the schools in the LEA that are eligible for comprehensive support and improvement.

This section is not applicable to Sac High.

Support for Identified Schools

A description of how the LEA has or will support its eligible schools in developing comprehensive support and improvement plans.

This section is not applicable to Sac High.

Monitoring and Evaluating Effectiveness

A description of how the LEA will monitor and evaluate the plan to support student and school improvement.

This section is not applicable to Sac High.

Engaging Educational Partners

A summary of the process used to engage educational partners and how this engagement was considered before finalizing the LCAP.

The school begins formal SPSA/LCAP planning in the winter/spring of each year.

1. Starting in the late fall/spring the schoolsite council (SSC) reviews available data and actions/strategies from the current plan to determine what is/is not 'working' towards meeting the school's goals. This process takes several meetings.

2. Administrators further evaluate the data and the review done by the SSC in determining goals and actions/strategies for the next school year. The school aligns its goals with the California Dashboard indicators and LCFF priorities.

3. The plan is then created with staff input and presented to the SSC for approval (May 2022) and recommendation to the SHPS board of directors.

4. The plan is made available for public review and open for public comment.

5. The plan is presented at a regular board meeting for final adoption (June 24, 2022).

2021-22 Schoolsite Council Members:

Member	Name
Principal	Priya Singh
Certificated Teacher	Nancy Canaveri
Certificated Teacher	Tamra Doty
Certificated Teacher	Tim Knight
Non Certified Staff Member	Andrea Smith
Parent/Community Member	Elesia Morris
Parent/Community Member	Ebony Allen
Parent/Community Member	Yolanda Hankerson
Parent/Community Member	Annie Oliver
Student Member	Briana Pruitt

A summary of the feedback provided by specific educational partners.

The Sac High schoolsite council started to look at the 2022-23 LCAP/SPSA in the late fall by reviewing the strategies and activities from the 2021-22 LCAP/SPSA. Council members provided input on the importance of continuing a focus on teacher professional development, particularly the ongoing feedback from coaches and administrators. In addition, the time spent in department and grade level meetings is valuable for planning and curriculum development. Council members also considered the importance of building school culture so that scholars feel safe and comfortable in their learning environment. Continuing the dean team with a focus on consistent enforcement of school procedures is an important focus. Parent engagement is mixed wherein a high number of parents are engaged in major events at the school, but still below expectations at others.

The leadership team, including the chief of schools, site leads, deans of culture and instruction, and the head dean also bring feedback from their teams to the process. Feedback from teachers and staff throughout the school year contributes to the evaluation of progress and finding better ways to accomplish the school's goals. Ongoing discussions led to the school hiring a student services coordinator to further focus on scholars facing challenges in academics, behavior and attendance. The team has also focused on hiring high quality teachers in different ways. Finding new ways to recruit potential teachers and staff is an ongoing priority as captured in the LCAP/SPSA for 2022-23. In addition, staff and leaders created more systems to assist scholars in not only graduating on-time, but also graduating college and career ready. The LCAP/SPSA now captures the extended focus to include outside partnerships and alternate opportunities for scholars.

A description of the aspects of the LCAP that were influenced by specific input from educational partners.

The key areas that were influenced by input from educational partners include:

- Continuing to focus on professional development with individualized feedback
- Working to find high quality teachers by expanding the school's network such as working with the Sac State Consortium
- Leveraging outside organizations and opportunities to ensure scholars are college and career ready
- Filling a specific gap by hiring a student services coordinator to spend time working with scholars who are struggling with academics, behavior and/or attendance

Budget Summary - Title I and II

Complete the table below. Schools may include additional information. Adjust the table as needed. The Budget Summary is required for schools funded through the ConApp, and/or that receive funds from the LEA for Comprehensive Support and Improvement (CSI). Additional state, federal and local funding including in the LCAP/SPSA can be found in the Action Tables.

DESCRIPTION

AMOUNT

Total Funds Provided to the School Through the Consolidated Application

Total Federal Funds Provided to the School from the LEA for CSI

Total Funds Budgeted for Strategies to Meet the Goals in the SPSA

ł	\$ 207,906
	\$ 0
	\$ 207,906

Goals and Actions

Goal #	Description
1	 Provide all scholars with access to a high quality education that puts them on the path to and through college. LCFF priority 1: Basic services or basic conditions at schools LCFF priority 2: Implementation of state academic standards LCFF priority 4: Student achievement LCFF priority 5: Student engagement LCFF priority 7: Access to a broad course of study LCFF priority 8: Outcomes in a broad course of study

An explanation of why the LEA has developed this goal.

Sac High's mission is to graduate self-motivated, industrious, and critically thinking leaders who are committed to serving others, passionate about lifelong learning and prepared to earn a degree from a four-year college. To ensure scholars are on track to graduate as such, there is a need to serve all scholars at a high level and fill any gaps in achievement. We have many layers in place at Sac High to support all of our scholars in ensuring they receive access to a high quality education that puts them on the path to and through college. All of our classes are A-G aligned to ensure we are setting our scholars up to go to UCs and CSUs. In addition, all classes are taught aligned to Common Core State Standards to ensure our scholars are receiving rigorous instruction to succeed at the college level. All scholars take quarterly benchmark exams in their classes to measure progress on standards and to prepare them for the rigorous CAASPP Assessment they take in 11th Grade. In addition to our core teaching team, we have teaching assistants who provide additional support in our rigorous Math, ELA, and History classes.

Progress on the CAASPP in ELA and math provide a good measure of scholar progress towards meeting Goal 1. CAASPP was entirely optional in the 20-21 School Year and most major districts opted out of administering the state assessment. At the high school level, only 11th Grade scholars participate in the CAASPP assessment. With this 11th grade class, only 40-50% of scholars were back in-person for instruction with the remaining scholars still participating via distance learning. Scholars received live instruction whether in-person or via distance three days a week and two days of asynchronous work. Despite all of the learning obstacles that we encountered with the COVID-19 Pandemic, 54% of our 11th grade scholars met or exceeded on the ELA CAASPP (state average of 59%) and 25% met or exceeded on the Math CAASPP (state average of 34%). Analysis of the data indicates that scholars were making academic growth on the CAASPP pre-COVID19 in both ELA and Math with little difference in performance among the significant subgroups at Sac High

The school focuses on English Learner (EL) scholars as well as scholars with disabilities and monitoring to ensure these groups are progressing on the state and individual indicators developed for each scholar.

Part of this goal is to ensure that scholars have access to classroom materials and are taught by credentialed teachers. In addition to monitoring appropriate assignments based on credential content area, the school is also working to increase the number of teachers with clear and valid or preliminary credentials as monitored by the Williams Act. All Sac High teachers teach lessons aligned to Common Core State Standards and to set scholars up to meet or exceed on these standards. All teachers receive extensive coaching and feedback through weekly observations and debriefs with a school administrator, staff professional development on a weekly basis, and lesson plan feedback.

The final set of metrics for Goal #1 cover graduation rate and college acceptances. The school has maintained a relatively high 4-year cohort graduation rate across the years, and the percentage of seniors who are accepted to a 4-year college/university has been at least 90% over the past three years. The school wants to maintain this high standard and ensure that all scholars graduate on time and have the option to continue their education at a higher level. In addition, in the 2021-22 school year, the school focused on other metrics for college and career readiness as defined by the California Dashboard which will continue in 2022-23. Sac High worked with scholars to enroll in college courses and assist eligible scholars in meeting the requirements of the State Seal of Biliteracy. All scholars who were eligible for the State Seal of Biliteracy passed the required exam and earned the State Seal of Biliteracy. 100% of Sac High seniors in the Class of 2022 graduated A-G eligible and 95% of the senior class was accepted in to a four year university. We have several adults on our campus who support our scholars on the path to and through college-College Coordinator, Academic Counselor, and our Student Services Coordinator. Our robust counseling team meets consistently with our scholars and communicates frequently with our families to ensure that scholars are aware of credit requirements, understand the college application process, and receive support.

Measuring and	Reporting	Results
---------------	-----------	---------

Metrics/Indicat ors	Baseline		2022-23 Goal	
CAASPP - ELA	% met/exceeded CAASPP ELA: 2021-22 = (scores not released until June 2022) 2020-21 = 55% 2019-20 = NA 2018-19 = 69%			Increase % met /exceeded ELA by 1%
	Subgroups	2020-21 % met/exceeded	21-22 % met/exceeded	

		ŢŢ	
All students	55%	pending	
Black or African American	51%		
Hispanic	57%		
Two or more races	67%		
Socioecon. disadvantaged	54%		
CAASPP was optional in the 20-21 school year d and administer the CAASPP assessment despite The CA Dashboard has not been produced since	the many additional challenges. Fall 2019. Color/levels from the Das	-	
due to the lag in timely data. The next Dashboar	d will be produced for Fall 2022.		
2021-22 = (scores not released until Jur 2020-21 = 25% 2019-20 = NA 2018-19 = 27%	2022) 2020-21 %	21-22 %	by 1%
Subgroups	met/exceeded	met/exceeded	
All students	25%	pending	
Black or African American	27%		
Hispanic	23%		
Two or more races	25%		
Socioecon. disadvantaged	24%		
CAASPP was optional in the 20-21 school year d and administer the CAASPP assessment despite		chose to stay consister	nt

	The CA Dashboard has not been produced since Fall 2019. Color/levels from the Dashboard are not included due to the lag in timely data. The next Dashboard will be produced Fall 2022.	
Special education scholars' IEP goals	2021-22: % of scholars meeting 100% of their IEP goals = 14% % of scholars meeting 75% or more of their IEP goals = 8% % of scholars meeting 50% or more of their IEP goals = 25%	Increase the % of scholars meeting all goals by 1%; increase the % of scholars progressing towards meeting all goals by 1%
English learner (EL) progress	 % EL met/exceeded CAASPP ELA: 2021-22 = (scores not released until June 2022) 2020-21 = 0% 2019-20 = NA 2018-19 = 0% 2019* CA Dashboard EL Progress: 48% making progress *The CA Dashboard has not been produced since Fall 2019 - this data is provided for some more context only, but is not comparable to the next Dashboard release. The next Dashboard will be produced Fall 2022. Summative ELPAC Overall: 2021-22 = (scores not released until June 2022) 2020-21 = 12.5% Level 4 2019-20 = 25% Level 4 2019-20 = 25% Level 4 Reclassification rate: 2021-22 = pending ELPAC and CAASPP score releases 	Increase the % of EL students making progress towards English proficiency by 1%
	2020-21 = (1 eligible scholars was a 12th grader) 2019-20 = 6% 2018-19 = 30%	
AP exam pass rate	Baseline (21-22) based on new exam requirements (scholars taking AP courses are not required to take the AP exam) = pending score release (summer 2022)	Increase the percent of scholars passing at least 1 exam by 1%
Curriculum/ textbooks	All scholars have access to curriculum/textbooks.	Maintain status

Teacher assignments	<pre># of misassignments (teachers with credential te 2021-22 = 2 (with local board approval) 2020-21 = 1 2019-20 = 0 % of teachers with valid and clear or preliminary 2020-21 = 22.7%</pre>	Reduce the number of teachers teaching outside of their credential to zero (0) Reduce the % of teachers who do not have a valid and clear or preliminary teaching credential to 15%		
Graduates: 4-year cohort graduation rate	4-year cohort graduation rate: Class of 2022 = pending Class of 2021 = 96.7% (100% a-g eligible) Class of 2020 = 96% Class of 2019** = 80.1% (93.6%)			maintain at least 95% 4-year cohort graduation rate
	Subgroups	2020-21 graduation rate	2021-22 graduation rate	
	All students	96.7%	pending	
	Black or African American	92.9%		
	Hispanic	100%		
	Two or more races	100%		
	Socioecon. disadvantaged	96.4%		
	** Sac High students had the option to postpone earning their diploma and enroll in MicroCollege, Sac High's 13th year early college program which started in 2019-2020. 19 students from the class of 2019 (13.5% of the cohort) elected to enroll in the program, which if added to our 80.1% graduation rate provides a corrected graduation rate of 93.6%. All Sac High students from this cohort are enrolled in college courses during the 2019-20 school year.			
Graduates: College acceptance rate	College Class of 2022 = 95% (100% of 12th graders graduated)		maintain at least 90% college acceptance rate	

	Class of 2019 = 92%	
Graduates: College and Career Readiness (CCI on the CA Dashboard)	Class of 2022 = 48% (projected) Class of 2021 = na (CA Dashboard not produced) Class of 2020 = na (CA Dashboard not produced) Class of 2019 = 40.4%	Increase the % of scholars who are considered College and Career Ready on the CA Dashboard by 5%

Actions

Action #	Title	Description	Total Funds	Contributing
1	Rigorous, college-prep, common core curriculum development	 Evaluate and adjust benchmarks to continue to improve alignment. Assess curriculum, identify gaps & develop/order new curriculum as needed. Leverage highly effective content lesson planners as Curriculum Leads. Plans and leads several content specific professional development sessions to support teachers with planning effective, rigorous, engaging, aligned lessons. Weekly lesson plan feedback and co-planning sessions to support teachers with their curriculum development. General Fund, ESSER I, II and II = \$1,849,893 Title I = \$3,625 	\$1,849,893 \$3,625	Y

Action #	Title	Description	Total Funds	Contributing
2	Professional development	 At Sac High we have 21 professional development (PD) days built into our school calendar and hold weekly professional development sessions. We offer on-going, differentiated professional learning including department, grade-level and school site collaboration, peer observations, training and job-embedded coaching aligned to our teacher evaluation-based planning, instructional execution, assessment, classroom culture, and leadership development. Provide teachers with training and support in specific content areas, working with different scholar populations (i.e., EL scholars) and use of technology. Work in specialized departments to provide professional development specific to the content area. Provide ongoing coaching/feedback for teachers- weekly lesson plan feedback, a weekly to biweekly observation/debrief cycle consisting of an instructional coach observing a teacher and then meeting with the teacher to review samples of scholar work, reflect on the lesson and identify 1-2 key next steps to better support scholars and to improve teacher performance. Teacher's new to St. HOPE participate in three days of New Teacher Professional Development before the start of the school year to specifically provide differentiated support and PD to set up our new teachers for a successful school year. 	\$17,697	N
3	Ongoing data analysis	 Near-daily lesson assessments to collect data on scholar learning to be able to make immediate adjustments to support scholars in reaching their goals. Conduct ongoing data analysis of quarterly benchmark data to adjust instruction based on scholars results. Carry out a consistent cycle of tracking scholar data and reflecting on scholar achievement. Track and reflect on EL and reclassified fluent English proficient (RFEP) scholar progress. 		

Action #	Title	Description	Total Funds	Contributing
4	Inclusion model	 Execute an inclusion model that holds all scholars to high expectations with appropriate levels of differentiated support in order to ensure subgroups of scholars that are identified as a scholar with an IEP or a 504 plan or designated English Language Learner receive additional support to reach big goals. Execute a co-teaching model to effectively provide two trained classroom leaders to support the needs of diverse learners. Plan and execute Professional Development sessions to equip all staff with knowledge and skills needed to support our diverse group of learners. Special Education funding = \$699,099 Title I = \$153,340 	\$699,099 \$153,340	Y
5	Continue to monitor IEP goal	• Track and monitor the progress on identified IEP goals for scholars with disabilities to gain an understanding of progress made on appropriate, differentiated goals.		
6	Teacher assignments	 Implement the established process of reviewing the master schedule and teacher assignments by July and then periodically as necessary throughout the school year. For vacancies, complete extensive recruitment efforts to hire a credentialed teacher who is not misassigned including teachers that possess a valid and clear or preliminary teaching credential (per the Williams Act). Assign a staff member to become a 'recruiter' on Linkedin in order to support recruitment efforts. Establish a residency program for Special Educators through the Sac State consortium. Attend education-related job fairs to support recruitment efforts. Prior to the start of the school year, seek board approval for any teacher misassignments that are deemed an effective fit despite being a misassignment. 		

Action #	Title	Description	Total Funds	Contributing
7	Graduates	 Employ a full-time college coordinator to assist scholars in all aspects of the college-going process (i.e., FAFSA, college applications). Employ a full-time academic advisor. Refine and revise, as necessary, the College-focused advisory model. Hold the annual signing day, have college counselors visit campus and meet with scholars, and college campus visits for all grade levels. Employ a full-time student services coordinator to provide strategic individualized support for scholars, specifically for those in danger of not achieving a grade "C" or higher in A-G courses (aligned to A-G). Continue to leverage the partnership with College Track and EAOP to provide additional wrap-around support for our scholars on their path to and through college. Put systems in place to encourage scholars to earn the Seal of Biliteracy and to take college classes while in high school in order to increase the percentage of graduates that are deemed "College and Career Ready" on the state dashboard. General fund and ELO = \$228,567 Title I = \$32,244 	\$228,567 \$32,244	Y
8	Extended learning time	 Continue to offer summer school for scholars needing additional support and credit recovery. Offer intercession (fall, winter, spring) as necessary. Teachers and staff spend MORE TIME in professional development and collaborative planning sessions in order to be optimally prepared for time in front of scholars so that they are maximizing bell to bell instruction. Daily office hours every morning ran by teachers and available for all students 	\$14,000	Ν

Goal Analysis for 2021-22

An analysis of how this goal was carried out in the previous year.

A description of any substantive differences in planned actions and actual implementation of these actions.

The school implemented most activities and strategies as planned during the 2021-22 school year, with a few exceptions, and was able to add in some strategies to better target the goal:

- The school purchased supplemental materials for use in the classroom which will continue through 2022-23.
- Hiring high quality teaching assistants was a challenge in 2021-22 and resources were moved as necessary.
- The partnership with MicroCollege did not continue in 2021-22 due to that program's changes.
- Intersession was not held as planned as it was not deemed necessary during the school year.

An explanation of material differences between Budgeted Expenditures and Estimated Actual Expenditures and/or Planned Percentages of Improved Services and Estimated Actual Percentages of Improved Services.

Changes were implemented at the end of the 2021-22 school year to address the above differences between planned and actual implementation of activities and strategies. Due to the challenges associated with hiring high quality teaching assistants, the school re-allocated Title I funds to purchase additional Chromecarts and supplemental curriculum materials.

An explanation of how effective the specific actions were in making progress toward the goal.

A major measure of Goal #1 are the CAASPP ELA and math assessments. While this data is yet to be released, the school made progress on this goal in other areas. Scholars with IEPs now receive a 'report card' on their individual progress towards meeting their IEP goals and the school has a baseline to measure future progress. 100% of 2022 seniors graduated and graduated A-G eligible having had multiple supports throughout the school year. The school also increased its focus on ensuring scholars are college and career ready beyond just graduating A-G eligible. Seven scholars took the State Seal of Biliteracy assessment and passed to earn this distinction upon graduation. An additional group of scholars enrolled in college courses in the spring of 2022 to earn college credit during their 11th and 12th grade years. Although there are not significant differences in CAASPP and graduation rates for unduplicated students, these additional supports provide services for these scholars to ensure they are on par with all scholars.

A description of any changes made to the planned goal, metrics, desired outcomes, or actions for the coming year that resulted from reflections on prior practice.

Much of what was planned for 2021-22 will continue into 2022-23. The school will continue to focus on professional development and supplemental curriculum for some content areas. The school now has three staff dedicated to working with scholars to get through and to college through multiple areas of focus. In addition, there is a more concentrated focus on recruiting and retaining high quality teachers through additional partnerships and resources.

A report of the Total Estimated Actual Expenditures for last year's actions may be found in the Annual Update Table. A report of the Estimated Actual Percentages of Improved Services for last year's actions may be found in the Contributing Actions Annual Update Table.

Goal #	Description
2	 Ensure all scholars are educated in learning environments that are clean, healthy and safe. LCFF priority 1: Basic services or basic conditions at schools LCFF priority 6: School Climate

An explanation of why the LEA has developed this goal.

Sac High will ensure that all scholars experience a safe and welcoming learning environment that supports them in college and career preparation. Analysis of the data indicates that the school does prioritize a safe and clean environment and that changes in discipline practices have resulted in fewer suspensions and, therefore, more time in class for scholars. Our Main Campus Dean Team focuses on setting clear expectations for scholars, resetting scholar behavior, and ensuring scholars are back in class. We have two deans and two campus monitors who support our scholars. In addition, building school culture is essential to ensuring that staff and scholars have a safe and nurturing environment in which to work and learn. We started the school year off with Culture Week, which allows our scholars and teachers to build a strong foundation to start the school year. Culture Week lessons focus on school wide expectations, our mission, our vision, and what it means to attend a college prep high school. We maintain these lessons through our Advisory Program. Every scholar has an Adviser who they meet with every Wednesday. Our Advisory Program is focused on the path to and through college, team building, and the habits/traits/mindsets of a college bound scholar. Our student leadership body Senate focuses on adding joyful events to boost school culture. This year, they have planned Senior Sunrise, Homecoming Week, Homecoming Dance, Winter Carnival, Prom Expo, Prom, and Senior Sunset. In addition, we prioritize school culture through Culture Cups and have placed extra emphasis on Dress Code and Attendance.

Suspensions were collected for the full school year in 2019-20 (including distance learning from March to June 2020) and the 2020-21 school year, but due to limited time on campus during this time period that data is not comparable to 2018-19 or the current year, 2021-22. Sac High will have a new data point in the 2021-22 school year based on suspension data for the full year of in-person instruction.

Measuring and Reporting Results

Metrics/Indicators	Baseline	2022-23 Goal
Mandated safety drills	 2021-22: All required drills conducted as required 2020-21: All required drills conducted as required 2019-20: All required drills conducted as required (up to COVID-19 school closure) 	Fire drills: 2x per year (secondary grade levels)

				Earthquake (drop): 1x per semester (secondary schools)
Cleanliness/ disinfection	 2021-22: Conducted daily cleaning/c requirements 2020-21: Conducted daily cleaning/c requirements for in-person (including) 	lisinfecting as per COVID-19/		Conducted daily cleaning/disinfecting as per COVID-19/health department requirements for in-person instruction
Facility Inspection Tool (FIT; as reported on the School Accountability Report Card (SARC)	Overall rating: • 2021-22: Good • 2020-21: Good • 2019-20: Good			Maintain the overall rating on the FIT as "Good"
Suspension rate	2021-22 = pending 2020-21* = 1.1% 2019-20* = 9.7% 2018-19 = 11.8%			Decrease the suspension rate to increase CA Dashboard status and year-to-year change
	Subgroups	2020-21 susp rate	21-22 susp rate	
	All students	1.1%	pending	
	Black or African American	1.6%		
	Hispanic	0.7%		
	Two or more races	0%		

	*Data from 2019-20 and 2020-21 are not comparable to 2018-19 and 2021-22 due to COVID19 school closures and instructional options (remote, hybrid, in-person).	
--	--	--

Actions

Action #	Title	Description	Total Funds	Contributing
1	Safety drills	 Train staff and teachers to carry out mandated safety drills. Review the Comprehensive School Safety Plan at least annually with school leaders and other staff as applicable. Carry out drills as mandated by state regulations. 		
2	Cleanliness/disinfecting	 Ensure maintenance team properly cleans/disinfects the campus as required by health regulation (COVID-19). GEER = \$12,304 	\$12,304	N
3	Facility maintenance	 Submit maintenance needs to the district-assigned Plant Manager who is then responsible to submit to Sacramento City Unified School District (SCUSD) to fix onsite issues. Track issue resolution of maintenance issues submitted to SCUSD. 		
4	Dean team	 Continue the campus Dean Team to strengthen culture and implementation of school policies and procedures. Implement school procedures and policies with fidelity (attendance, behavior, dress code). Review discipline data quarterly, particularly monitoring student scholars with disabilities and unduplicated scholars 	\$206,591	Y
5	Build school culture	 Hold school orientations, parent engagement events (i.e., Back to School Night, Literacy Night, STEM Night, Art Night, Parent Conferences, AP Night, Graduation). Maintain, and revise as necessary Culture Week and the advisory program (to be college focused). Utilize school leadership body (Senate) to maintain positive school culture and community through student events (Homecoming, Prom, Winter Carnival), lunch time activities, and weekly announcement videos. 		

Goal Analysis for 2021-22

An analysis of how this goal was carried out in the previous year.

A description of any substantive differences in planned actions and actual implementation of these actions.

There were no substantive differences in planned actions and actual implementation of these actions in the 2021-22 school year for Goal #2. The school continued to focus on ensuring the campus was clean, healthy and safe for scholars and staff.

An explanation of material differences between Budgeted Expenditures and Estimated Actual Expenditures and/or Planned Percentages of Improved Services and Estimated Actual Percentages of Improved Services.

There were no material differences between planned expenditures and actual expenditures.

An explanation of how effective the specific actions were in making progress toward the goal.

The school continued to focus on ensuring that the school was clean and sanitized during the ongoing COVID19 pandemic. Additional federal funding (ESSER, GEER) were used to ensure the school is able to continue to meet all state and county requirements. The Dean Team continued to work with scholars to ensure all school policies were followed, and when not, that appropriate actions were taken to correct the issue. Although not official, the suspension rate is expected to drop from pre-pandemic numbers (2019-20 and 2020-21 suspension rates are not comparable to 2018-19 or 2021-22). Discipline data is reviewed at least bi-weekly to analyze trends and implement adjustments as necessary. Preliminary data indicates that the suspension rate will decrease from the last comparable year (2018-19).

A description of any changes made to the planned goal, metrics, desired outcomes, or actions for the coming year that resulted from reflections on prior practice.

Many of the actions and strategies for Goal #2 will continue in 2022-23. The school will continue to refine its practice of working with SCUSD to maintain the facility to ensure the campus is safe and welcoming to scholars and all educational partners. In addition, while not specifically outlined in Goal #2, the addition of the student services coordinator may have effects on behavior outcomes in the coming year.

A report of the Total Estimated Actual Expenditures for last year's actions may be found in the Annual Update Table. A report of the Estimated Actual Percentages of Improved Services for last year's actions may be found in the Contributing Actions Annual Update Table.

Goal #	Description
3	 Build a strong sense of community through frequent, transparent communication with families and ample opportunities for families to engage and support their children's education. LCFF priority 3: Parental Involvement and Family Engagement

An explanation of why the LEA has developed this goal.

The school recognizes the need for a strong school community which involves all educational partners, particularly parents/guardians. Keeping families engaged requires consistent communication and opportunities to participate in meaningful ways on the campus and be involved in the change management process. At Sac High, parent events are held at least once a quarter. With the return back to in-person learning, it was very important to have strong family touchpoints from the summer. The school leadership team held small group family orientations by grade level in July and early August to ensure families understood what to expect with the return to in-person learning. In August, the school held Back to School Night to ensure families had the opportunity to touch base with all of their scholars' teachers. In November, the school held a Fall Open House in conjunction with a Book Fair. In February, the school held a Winter Open House. Open House provides families an opportunity to engage with teachers and receive an update on student progress each quarter. In May and June, the school held Signing Day and Graduation to celebrate the incredible accomplishments of the Senior Class of 2022.

In addition, weekly Dragon Packets are sent home every Wednesday with a school wide newsletter, student grades, and any important flyers. In addition, all parents/guardians have access to Infinite Campus to access their student grades. Sac High also frequently uses autocommunication to communicate with all families via text, email, or phone call.

Measuring and Reporting Results

Metrics/Indicators	Baseline	2022-23 Goal
Weekly communication	2021-22: regular communication to families weekly 2020-21: regular communication to families weekly	Send a regular, weekly newsletter, or other communication, to all families
Parent conferences	2021-22: Offered conferences at back to school nights, Fall Open House, Winter Open House.	Offer scholar/parent conferences at least 2x per year

Family engagement events	2021-22: >3 schoolwide parent/family events held 2020-21: >3 schoolwide parent/family events held	Hold at least 3 schoolwide parent/family engagement events
Parent survey	 2021-22 (% agree/strongly agree): My scholar's teacher communicates frequently and consistently = 29% My scholar's teacher clearly communicates results and how I can help my child improve = 29% The school communicates frequently and consistently = 67% The Communication Folders help me stay informed of my scholar's grades, paychecks and big events occurring on campus = 50% 2020-21: not assessed (modified survey due to COVID19) 58% not assessed (modified survey due to COVID19) 88% 2019-20: survey was not completed due to COVID-19 school closure 2018-19: survey was NA due to low response rate (<5% of families responded) 	Increase the % of parents/guardians responding positively (agree/strongly agree) to the survey questions by at least 5%

Actions

Action #	Title	Description	Total Funds	Contributing
1	Parent/family engagement events	• Continue to hold orientations, Back to School Nights, other parent events such as STEM Night, Literacy Night, parent conferences, Art Night, AP Night, Signing Day, Graduation.		
2	Ongoing communication with families	 Produce and distribute weekly newsletter or other communication. Continue to make the student information system parent portal available to all families. Continue autocalls/emails for school updates and announcements. General fund = \$7,054 	\$7,054	Ν
3	Parent input	 Conduct the annual parent survey. Conduct parent focus groups as necessary. 		

Goal Analysis for 2021-22

An analysis of how this goal was carried out in the previous year.

A description of any substantive differences in planned actions and actual implementation of these actions.

There were no substantive differences in planned actions and actual implementation of these actions in the 2021-22 school year for Goal #3.

An explanation of material differences between Budgeted Expenditures and Estimated Actual Expenditures and/or Planned Percentages of Improved Services and Estimated Actual Percentages of Improved Services.

There were no material differences between planned expenditures and actual expenditures.

An explanation of how effective the specific actions were in making progress toward the goal.

Sac High sought to bring back engagement events to pre-pandemic levels. The school successfully held a variety of events on campus throughout the school year, one event was held per quarter. In addition, ongoing, weekly communication from the schools and a St. HOPE Public School's wide monthly newsletter, increased touch points with families. The school's systems (i.e., Infinite Campus) were also utilized to ensure constant and timely communication with families on school news and individual scholar progress.

A description of any changes made to the planned goal, metrics, desired outcomes, or actions for the coming year that resulted from reflections on prior practice.

Sac High is constantly reviewing its events and communication methods to ensure that all scholars and families are engaged and will continue to do this throughout the coming school year.

A report of the Total Estimated Actual Expenditures for last year's actions may be found in the Annual Update Table. A report of the Estimated Actual Percentages of Improved Services for last year's actions may be found in the Contributing Actions Annual Update Table.

Goal #	Description
4	 Provide scholars with ample and varied opportunities to engage in the school community. LCFF priority 6: School climate

An explanation of why the LEA has developed this goal.

Offering more and varied options for scholars to participate in and explore non-academic activities may increase pupil engagement and a positive school climate. Sac High offers a number of clubs and athletic programs for scholars. There are also student events throughout the school year that provide scholars an opportunity to engage with their school community such as sporting games, dances, carnivals, and lunch time activities. Sac High brought Dragon Academy in-house, which is the after school program. In addition, to ensure that homeless scholars have access to all programs and opportunities at Sac High, the school offers individual support for homeless scholars as necessary. We want to continue to increase the number of offerings for scholars in clubs and athletics as student interest dictates.

Measuring and Reporting Results

Metrics/Indicators	Baseline	2022-23 Goal
Number of available electives, clubs, sports and campus events available to scholars	Athletic offerings: 2021-22 = 14 2020-21 = (not comparable to other years due to COVID-19 restrictions on athletics) 2019-20 = 18 (spring sports did not convene due to COVID-19)	Increase the number of offerings/variety for scholars in clubs, athletics and after-school programs
	Clubs and other activities: Dragon Academy - Cooking club, Gardening club, Art, Band, Weight lifting club, T-shirt design club, Dance, Senate, Tutoring (math), CREATE (engineering)	

Actions

Action #	Title	Description	Total Funds	Contributing
1	Track the number of clubs and athletic offerings	 Track the number of clubs and athletic offerings as an indicator of interest 		
2	Expand opportunities	 Expand opportunities for scholars to participate in clubs and other activities on campus. Utilize homeroom/advisory to promote opportunities. Partner with outside organizations to increase opportunities. 		

Action #	Title	Description	Total Funds	Contributing
3	Addressing the needs of homeless scholars	 Identify and train a homeless liaison to carry out requirements to address the needs of homeless scholars. Offer support for homeless scholars to ensure they can attend school regularly (i.e., uniform assistance, bus passes). Title I = \$1,000 	\$1,000	Y

Goal Analysis for 2021-22

An analysis of how this goal was carried out in the previous year.

A description of any substantive differences in planned actions and actual implementation of these actions.

There were no substantive differences in planned actions and actual implementation of these actions in the 2021-22 school year for Goal #4.

An explanation of material differences between Budgeted Expenditures and Estimated Actual Expenditures and/or Planned Percentages of Improved Services and Estimated Actual Percentages of Improved Services.

There were no material differences between planned expenditures and actual expenditures.

An explanation of how effective the specific actions were in making progress toward the goal.

Sac High is moving back to pre-pandemic levels of opportunities and participation in athletics. In addition, Dragon Academy was brought in-house giving the school more control over the structure of the program. Pre-pandemic offerings for clubs and other after-school activities/programs were not tracked; however, there is now a baseline to measure not just the quantity of opportunities for scholars, but also the variety offered.

A description of any changes made to the planned goal, metrics, desired outcomes, or actions for the coming year that resulted from reflections on prior practice.

Dragon Academy will continue in-house to better manage the program.

A report of the Total Estimated Actual Expenditures for last year's actions may be found in the Annual Update Table. A report of the Estimated Actual Percentages of Improved Services for last year's actions may be found in the Contributing Actions Annual Update Table.

Goal #	Description
5	 Build a high performing organization that is financially sustainable and recognized as a leader in public education locally and statewide. LCFF priority: none

An explanation of why the LEA has developed this goal.

Goal #5 was instituted to ensure that the school and SHPS are stable and sustainable. As ADA has decreased the past few years during COVID19 restrictions and challenges, the school is looking to return to pre-pandemic rates and to build from there. Sac High has implemented many strategies to increase ADA, as each year we look to improve our ADA especially in the midst of the COVID-19 pandemic. Teachers take attendance daily and our front office manager audits this attendance on a daily basis. An autocall goes out every single day to scholars who are absent. Scholars who are consistently absent receive a personal phone call and touchpoint from the Front Office Manager. In addition, Sac High hired a Student Services Coordinator who meets consistently and extensively with scholars who are chronically absent. Sac High also held an Attendance Culture Cup to promote attendance and reward scholars for consistent daily attendance.

Measuring and Reporting Results

Metrics/Indicators	Baseline	2022-23 Goal			
Balanced budget	Balanced each school year	Balanced at the end of the fiscal year			
Average Daily Attendance (ADA)	End of quarter 3: 2021-22 = 91.9% 2020-21 = 92.2% 2019-20 = 93.0% 2018-19 = 93.6%	Increase ADA by 1%			

Actions

Action #	Title	Description	Total Funds	Contributing
1	Institute and revise strategies to maintain high attendance	 Continue to communicate with families regarding the importance of regular attendance (i.e., newsletters). Continue to communicate with staff/teachers regarding attendance (schoolwide and individual scholars). Send out truancy letters and hold family meetings as necessary. Make personal calls when scholars are at risk of becoming, or are, chronically absent. Provide bus passes and supports for families with transportation issues. Continue to track and report scholar progress more often during the school year including: monthly attendance audit, biweekly chronic absenteeism review, daily individual scholar review as necessary. Employ a full-time student services coordinator to focus on scholars who are, or at risk of becoming, chronically absent. 		
2	Manage operations and fiscal reporting to obtain an acceptable audit for Sac High at the end of each fiscal year:	 Implement sound fiscal policies and controls. Allocate sufficient funds for all programmatic and operational expenses. 		

Goal Analysis for 2021-22

An analysis of how this goal was carried out in the previous year.

A description of any substantive differences in planned actions and actual implementation of these actions.

The school carried out the expected activities and strategies towards Goal #5 in 2021-22 and was also able to hire a full-time student services coordinator to work with scholars with academic, behavioral and attendance challenges.

An explanation of material differences between Budgeted Expenditures and Estimated Actual Expenditures and/or Planned Percentages of Improved Services and Estimated Actual Percentages of Improved Services.

Additional funding sources allowed the school to hire a full-time student services coordinator mid-year.

An explanation of how effective the specific actions were in making progress toward the goal.

A focus of Goal #5 is to increase ADA. Attendance was a challenge in the 2021-22 school year and ADA decreased. The planned activities and strategies were carried out with fidelity and the school continues to refine practices in this area and work with individual scholars struggling with attendance.

A description of any changes made to the planned goal, metrics, desired outcomes, or actions for the coming year that resulted from reflections on prior practice.

Decreasing attendance was a contributing factor in the school hiring a full-time student services coordinator to work with scholars struggling in a number of areas, including attendance. This staff member is able to review attendance data at a detailed level and work with individual scholars to address their needs and increase attendance.

A report of the Total Estimated Actual Expenditures for last year's actions may be found in the Annual Update Table. A report of the Estimated Actual Percentages of Improved Services for last year's actions may be found in the Contributing Actions Annual Update Table.

Increased or Improved Services for Foster Youth, English Learners, and Low-Income Students for 2022-23

Projected LCFF Supplemental and/or Concentration Grants \$ 891,572

Required Percentage to Increase or Improve Services for the LCAP Year

Projected Percentage to Increase or Improve Services for the Coming School Year	LCFF Carryover — Percentage	LCFF Carryover — Dollar	Total Percentage to Increase or Improve Services for the Coming School Year
25.79%	0%	\$0	25.79%

The Budgeted Expenditures for Actions identified as Contributing may be found in the Contributing Actions Table.

Required Descriptions

For each action being provided to an entire school, or across the entire school district or county office of education (COE), an explanation of (1) how the needs of foster youth, English learners, and low-income students were considered first, and (2) how these actions are effective in meeting the goals for these students.

Supporting students with identified needs are always at the forefront of planning. The school's unduplicated percent (unduplicated count of students eligible for free/reduced meals, English learners, foster youth and homeless students) is over 70% so the school provides schoolwide programs and incorporates support for at-risk scholars. Sac High has few foster youth (<5 per year) and generally has fewer than 20 EL scholars. There are no significant differences between low-income scholars and the school as a whole on the measures of academic achievement (CAASPP ELA and math), graduation rate, the suspension rate and absenteeism.

The school uses a co-teaching and inclusion model so EL, special education and 504 students receive additional support in the classroom. Small group instruction and parallel teaching with co-teachers in core classes address additional differentiated learning needs. Administrators, homeless liaisons, and culture and operations coordinators work with identified homeless and foster scholars to ensure that they have the necessary resources to continue their education on an individual basis as the school typically has a small number of these students. SHPS also regularly reviews their policies to ensure that all students have access to the standard academic course of study, all programs and activities outside of the classroom, and the necessary resources to access academic and non-academic opportunities.

Each of the goals has actions that are provided on a school-wide basis with the expectation that it will benefit all students to improve their academic achievement. Understanding that chronic stresses and experiences of prior educational achievement, fewer family resources, and language acquisition present unique challenges, we expect that the academic achievement for our English Learners, Low Income Students, and Foster Youth students will increase as with the school as a whole.

A description of how services for foster youth, English learners, and low-income students are being increased or improved by the percentage required.

The co-teaching model was implemented to improve services to English learners and special education and 504 students, as well as foster and homeless youth as necessary (which constitute a very small percentage of the school's population), and low-income students which do constitute a large portion of the population. The school uses Title I funds as well as general funds to place co-teachers in the classroom and is looking to increase the number of co-teachers. In addition, SHPS has an EL coordinator that works with school leaders to increase professional development for teachers and monitor EL students in the classroom to better provide supports directly in the classroom. In addition, the school sets aside funds each year to assist homeless youth and ensure they are able to participate in all aspects of the school from activities to daily participation in classes (i.e., through uniform and transportation assistance). As the school is over 70% unduplicated, schoolwide programs ensure that Sac High can provide supports to low-income, foster, homeless and English learner scholars as necessary.

A description of the plan for how the additional concentration grant add-on funding identified above will be used to increase the number of staff providing direct services to students at schools that have a high concentration (above 55 percent) of foster youth, English learners, and low-income students, as applicable.

This section is not applicable (school districts only).

Staff-to-student ratios by type of school and concentration of unduplicated students	Schools with a student concentration of 55 percent or less	Schools with a student concentration of greater than 55 percent
Staff-to-student ratio of classified staff providing direct services to students	NA	NA
Staff-to-student ratio of certificated staff providing direct services to students	NA	NA

2021-22 Annual Update Table

Totals:	Last Year's Total Planned Expenditures (Total Funds)	Total Estimated Actual Expenditures (Total Funds)				
Totals:	\$ 4,250,692.00	\$ 3,146,566.00				
Last Year's Goal #	Last Year's Action #	Prior Action/Service Title	Contributed to Increased or Improved Services?	L	ast Year's Planned Expenditures (Total Funds)	etimated Actual Expenditures put Total Funds)
1	1	Rigorous, college-prep, common core curriculum development	Yes	\$	1,839,551	\$ 1,273,956
1	2	Professional Development	No	\$	17,697	\$ 17,697
1	4	Inclusion Model - TAs	Yes	\$	68,368	\$ 84,272
1	4	Inclusion Model	No	\$	434,427	\$ 456,06
1	7	Graduates	Yes	\$	155,000	\$ 149,272
1	8	Extended Learning Time	No	\$	30,000	\$ 60,000
2	2	Cleanliness/disinfecting	No	\$	5,239	\$ 9,275
2	4	Dean Team	Yes	\$	382,297	\$ 227,777
3	2	Ongoing Communication with Families	No	\$	19,457	\$ 9,152
4	3	Addresssing the Needs of Homeless Scholars	Yes	\$	1,000	\$ -
5	5	Manage operations and fiscal reporting	No	\$	1,154,307	\$ 779,045
5	1	Institute and revise strategies to maintain high attendance	No	\$	123,383	\$ 60,089
1		Access to technology	No	\$	19,966	\$ 19,966

2021-22 Contributing Actions Update Table

ł	6. Estimated Actual LCFF Supplemental and/or Concentration Grants Input Dollar Amount)	Expenditures (LCEE Funds)	7. Total Estimated Actual Expenditures for Contributing Actions (LCFF Funds)	Difference Between Planned and Estimated Actual Expenditures for Contributing Actions (Subtract 7 from 4)	5. Total Planned Percentage of Improved Services (%)	8. Total Estimated Actual Percentage of Improved Services (%)	Difference Between Planned and Estimated Actual Percentage of Improved Services (Subtract 5 from 8)
	\$ 923,228	\$ 2,275,973	\$ 1,566,733	\$ 709,240	0.00%	0.00%	0.00% - No Difference

Last Year's Goal # Last Year's Action #		Prior Action/Service Title	Prior Action/Service Title Contributed to Increased or Improved Services? Last Year's Planned Expenditures for Contributing Actions (LCFF Funds)		Exp C	imated Actual penditures for Contributing Actions ut LCFF Funds)	Planned Percentage of Improved Services		
1	1	Rigorous, college-prep, common core curriculum development	Yes	\$ 1	,828,676	\$	1,273,956.00	0.00%	0.00%
1	2	Professional Development	No	\$	-	\$	-	0.00%	0.00%
1	4	Inclusion Model - TAs	Yes	\$	-			0.00%	0.00%
1	4	Inclusion Model	No	\$	-	\$	-	0.00%	0.00%
1	7	Graduates	Yes	\$	65,000	\$	65,000.00	0.00%	0.00%
1	8	Extended Learning Time	No	\$	-	\$	-	0.00%	0.00%
2	2	Cleanliness/disinfecting	No	\$	-	\$		0.00%	0.00%
2	4	Dean Team	Yes	\$	382,297	\$	227,777.00	0.00%	0.00%
3	2	Ongoing Communication with Families	No	\$	-	\$	-	0.00%	0.00%
4	3	Addresssing the Needs of Homeless Scholars	Yes	\$	-			0.00%	0.00%
5	5	Manage operations and fiscal reporting	No	\$	-	\$	-	0.00%	0.00%
5	1	Institute and revise strategies to maintain high attendance	No	\$	-	\$	-	0.00%	0.00%
1		Access to technology	No	\$	-	\$	-	0.00%	0.00%

2021-22 LCFF Carryover Table

LCFF Base Gr (Input Dolla Amount)	stimated Actual FF Base Grant (Input Dollar Amount)	6. Estimated Actual LCFF Supplemental and/or Concentration Grants	Estimated Actual FF Supplemental and/or Concentration		0. Total Percentage to Increase or Improve Services for the Current School Year (6 divided by 9 + Carryover %)		11. Estimated Actual Percentage of Increased or Improved Services (7 divided by 9, plus 8)	12. LCFF Carryover — Dollar Amount (Subtract 11 from 10	13. LUFF Carryover
\$	3,658,234	\$ 923,228	0.00%	25.24%	\$ 1,566,733	0.00%	42.83%	\$0.00 - No Carryover	0.00% - No Carryover

2022-23 Total Planned Expenditures Table

Totals	LCFF Funds	Other State Funds	Local Funds	Federal Funds Total Funds Total		ocal Funds Federal Funds Total Funds Total Personnel Total N		Total Funds Total Personnel Total Non-personnel		
Totals	\$ 907,206	\$ 301,884	\$-	\$ 2,046,325	3,255,415	\$ 3,231,431	\$ 23,984			
Goal #	Action #	Action Title	Student Group(s)	LCFF Funds	Other State Funds	Local Funds	Federal Funds	Total Funds		
1	1	Rigorous, college-prep, common core curriculum development	all	\$ 172,086	\$-	\$-	\$ 1,681,433	\$ 1,853,519		
1	2	Professional Development	all	\$-	\$ -	\$-	\$ 17,697	\$ 17,697		
1	4	Inclusion Model	SWD, 504, EL	\$ 342,111	\$ 287,884	\$-	\$ 222,444			
1	7	Graduates	all	\$ 149,364		\$ -	\$ 111,447	· · · · · · · · · · · · · · · · · · ·		
1	8	Extended Learning Time	all	\$ -	\$ 14,000	\$-	\$ -	\$ 14,000		
2	2	Cleanliness/disinfecting	all	\$-	\$ -	\$-	\$ 12,304	\$ 12,304		
2	4	Dean Team	all	\$ 236,591	\$-	\$-	\$-	\$ 236,591		
3	2	Ongoing Communication with Families	all	\$ 7,054	\$ -	\$-	\$ -	\$ 7,054		
4	3	Addresssing the Needs of Homeless Scholars	Homeless (low income)	\$ -	\$-	\$-	\$ 1,000	\$ 1,000		

2022-23 Contributing Actions Table

1. Projected LCFF Base Grant	2. Projected LCFF Supplemental and/or Concentration Grants		LCFF Carryover — Percentage (Percentage from Prior Year)	Total Percentage to Increase or Improve Services for the Coming School Year (3 + Carryover %)	4. T	otal Planned Contributing Expenditures (LCFF Funds)	5. Total Planned Percentage of Improved Services (%)	Planned Percentage to Increase or Improve Services for the Coming School Year (4 divided by 1, plus 5)	Totals by Type	Tota	Total LCFF Funds	
\$ 3,456,911	\$ 891,572	25.79%	0.00%	25.79%	\$	900,152	0.00%	26.04%	Total:	\$	900,152	
									LEA-wide Total:	\$	-	
									Limited Total:	\$	342,111	
									Schoolwide Total:	\$	558,041	

Goal #	Action #	Action Title	Contributing to Increased or Improved Services?	Scope	Unduplicated Student Group(s)	Location	Planned Expenditures for Contributing Actions (LCFF Funds)	Planned Percentage of Improved Services (%)
1	1	Rigorous, college-prep, common core curr	Yes	Schoolwide	All	School	\$ 172,086	0.00%
1	2	Professional Development	No	Schoolwide		School	\$ -	0.00%
1	4	Inclusion Model	Yes	Limited	All	School	\$ 342,111	0.00%
1	7	Graduates	Yes	Schoolwide	All	School	\$ 149,364	0.00%
1	8	Extended Learning Time	No	Schoolwide		School	\$ -	0.00%
2	2	Cleanliness/disinfecting	No	Schoolwide		School	\$ -	0.00%
2	4	Dean Team	Yes	Schoolwide	All	School	\$ 236,591	0.00%
3	2	Ongoing Communication with Families	No	Schoolwide		School	\$ -	0.00%
4	3	Addresssing the Needs of Homeless Scho	Yes	Limited	Low-Income	School	\$ -	0.00%
							¢	0.00%

Instructions

Plan Summary

Engaging Educational Partners

Goals and Actions

Increased or Improved Services for Foster Youth, English Learners, and Low-Income Students

For additional questions or technical assistance related to the completion of the Local Control and Accountability Plan (LCAP) template, please contact the local county office of education (COE), or the California Department of Education's (CDE's) Local Agency Systems Support Office, by phone at 916-319-0809 or by email at <u>lcff@cde.ca.gov</u>.

Introduction and Instructions

The Local Control Funding Formula (LCFF) requires local educational agencies (LEAs) to engage their local educational partners in an annual planning process to evaluate their progress within eight state priority areas encompassing all statutory metrics (COEs have 10 state priorities). LEAs document the results of this planning process in the LCAP using the template adopted by the State Board of Education.

The LCAP development process serves three distinct, but related functions:

- **Comprehensive Strategic Planning:** The process of developing and annually updating the LCAP supports comprehensive strategic planning (California *Education Code* [*EC*] Section 52064[e][1]). Strategic planning that is comprehensive connects budgetary decisions to teaching and learning performance data. LEAs should continually evaluate the hard choices they make about the use of limited resources to meet student and community needs to ensure opportunities and outcomes are improved for all students.
- Meaningful Engagement of Educational Partners: The LCAP development process should result in an LCAP that reflects decisions
 made through meaningful engagement (*EC* Section 52064[e][1]). Local educational partners possess valuable perspectives and insights
 about an LEA's programs and services. Effective strategic planning will incorporate these perspectives and insights in order to identify
 potential goals and actions to be included in the LCAP.
- Accountability and Compliance: The LCAP serves an important accountability function because aspects of the LCAP template require
 LEAs to show that they have complied with various requirements specified in the LCFF statutes and regulations, most notably:
 - o Demonstrating that LEAs are increasing or improving services for foster youth, English learners, and low-income students in proportion to the amount of additional funding those students generate under LCFF (*EC* Section 52064[b][4-6]).

- o Establishing goals, supported by actions and related expenditures, that address the statutory priority areas and statutory metrics (*EC* sections 52064[b][1] and [2]).
- o Annually reviewing and updating the LCAP to reflect progress toward the goals (EC Section 52064[b][7]).

The LCAP template, like each LEA's final adopted LCAP, is a document, not a process. LEAs must use the template to memorialize the outcome of their LCAP development process, which should: (a) reflect comprehensive strategic planning (b) through meaningful engagement with educational partners that (c) meets legal requirements, as reflected in the final adopted LCAP. The sections included within the LCAP template do not and cannot reflect the full development process, just as the LCAP template itself is not intended as a tool for engaging educational partners.

If a county superintendent of schools has jurisdiction over a single school district, the county board of education and the governing board of the school district may adopt and file for review and approval a single LCAP consistent with the requirements in *EC* sections 52060, 52062, 52066, 52068, and 52070. The LCAP must clearly articulate to which entity's budget (school district or county superintendent of schools) all budgeted and actual expenditures are aligned.

The revised LCAP template for the 2021–22, 2022–23, and 2023–24 school years reflects statutory changes made through Assembly Bill 1840 (Committee on Budget), Chapter 243, Statutes of 2018. These statutory changes enhance transparency regarding expenditures on actions included in the LCAP, including actions that contribute to meeting the requirement to increase or improve services for foster youth, English learners, and low-income students, and to streamline the information presented within the LCAP to make adopted LCAPs more accessible for educational partners and the public.

At its most basic, the adopted LCAP should attempt to distill not just what the LEA is doing for students in transitional kindergarten through grade twelve (TK–12), but also allow educational partners to understand why, and whether those strategies are leading to improved opportunities and outcomes for students. LEAs are strongly encouraged to use language and a level of detail in their adopted LCAPs intended to be meaningful and accessible for the LEA's diverse educational partners and the broader public.

In developing and finalizing the LCAP for adoption, LEAs are encouraged to keep the following overarching frame at the forefront of the strategic planning and educational partner engagement functions:

Given present performance across the state priorities and on indicators in the California School Dashboard (Dashboard), how is the LEA using its budgetary resources to respond to TK–12 student and community needs, and address any performance gaps, including by meeting its obligation to increase or improve services for foster youth, English learners, and low-income students?

LEAs are encouraged to focus on a set of metrics and actions that the LEA believes, based on input gathered from educational partners, research, and experience, will have the biggest impact on behalf of its TK–12 students.

These instructions address the requirements for each section of the LCAP, but may include information about effective practices when developing the LCAP and completing the LCAP itself. Additionally, information is included at the beginning of each section emphasizing the purpose that each section serves.

Plan Summary

Purpose

A well-developed Plan Summary section provides a meaningful context for the LCAP. This section provides information about an LEA's community as well as relevant information about student needs and performance. In order to provide a meaningful context for the rest of the LCAP, the content of this section should be clearly and meaningfully related to the content included in the subsequent sections of the LCAP.

Requirements and Instructions

General Information – Briefly describe the LEA, its schools, and its students in grades TK–12, as applicable to the LEA. For example, information about an LEA in terms of geography, enrollment, or employment, the number and size of specific schools, recent community challenges, and other such information as an LEA wishes to include can enable a reader to more fully understand an LEA's LCAP.

Reflections: Successes – Based on a review of performance on the state indicators and local performance indicators included in the Dashboard, progress toward LCAP goals, local self-assessment tools, input from educational partners, and any other information, what progress is the LEA most proud of and how does the LEA plan to maintain or build upon that success? This may include identifying specific examples of how past increases or improvements in services for foster youth, English learners, and low-income students have led to improved performance for these students.

Reflections: Identified Need – Referring to the Dashboard, identify: (a) any state indicator for which overall performance was in the "Red" or "Orange" performance category or any local indicator where the LEA received a "Not Met" or "Not Met for Two or More Years" rating AND (b) any state indicator for which performance for any student group was two or more performance levels below the "all student" performance. What steps is the LEA planning to take to address these areas of low performance and performance gaps? An LEA that is required to include a goal to address one or more consistently low-performing student groups or low-performing schools must identify that it is required to include this goal and must also identify the applicable student group(s) and/or school(s). Other needs may be identified using locally collected data including data collected to inform the self-reflection tools and reporting local indicators on the Dashboard.

LCAP Highlights - Identify and briefly summarize the key features of this year's LCAP.

Comprehensive Support and Improvement – An LEA with a school or schools identified for comprehensive support and improvement (CSI) under the Every Student Succeeds Act must respond to the following prompts:

Local Control and Accountability Plan InstructionsPage 57 of 23

- Schools Identified: Identify the schools within the LEA that have been identified for CSI.
- **Support for Identified Schools**: Describe how the LEA has or will support the identified schools in developing CSI plans that included a school-level needs assessment, evidence-based interventions, and the identification of any resource inequities to be addressed through the implementation of the CSI plan.
- **Monitoring and Evaluating Effectiveness**: Describe how the LEA will monitor and evaluate the implementation and effectiveness of the CSI plan to support student and school improvement.

Engaging Educational Partners

Purpose

Significant and purposeful engagement of parents, students, educators, and other educational partners, including those representing the student groups identified by LCFF, is critical to the development of the LCAP and the budget process. Consistent with statute, such engagement should support comprehensive strategic planning, accountability, and improvement across the state priorities and locally identified priorities (*EC* Section 52064[e][1]). Engagement of educational partners is an ongoing, annual process.

This section is designed to reflect how the engagement of educational partners influenced the decisions reflected in the adopted LCAP. The goal is to allow educational partners that participated in the LCAP development process and the broader public understand how the LEA engaged educational partners and the impact of that engagement. LEAs are encouraged to keep this goal in the forefront when completing this section.

Statutes and regulations specify the educational partners that school districts and COEs must consult when developing the LCAP: teachers, principals, administrators, other school personnel, local bargaining units of the LEA, parents, and students. Before adopting the LCAP, school districts and COEs must share it with the Parent Advisory Committee and, if applicable, to its English Learner Parent Advisory Committee. The superintendent is required by statute to respond in writing to the comments received from these committees. School districts and COEs must also consult with the special education local plan area administrator(s) when developing the LCAP. charter

Statute requires charter schools to consult with teachers, principals, administrators, other school personnel, parents, and students in developing the LCAP. The LCAP should also be shared with, and LEAs should request input from, school site-level advisory groups, as applicable (e.g., school site councils, English Learner Advisory Councils, student advisory groups, etc.), to facilitate alignment between schoolsite and district-level goals and actions.

Information and resources that support effective engagement, define student consultation, and provide the requirements for advisory group composition, can be found under Resources on the following web page of the CDE's website: <u>https://www.cde.ca.gov/re/lc/</u>.

Requirements and Instructions

Below is an excerpt from the 2018–19 *Guide for Annual Audits of K–12 Local Education Agencies and State Compliance Reporting*, which is provided to highlight the legal requirements for engagement of educational partners in the LCAP development process:

Local Control and Accountability Plan:

For county offices of education and school districts only, verify the LEA:

- a) Presented the local control and accountability plan to the parent advisory committee in accordance with Education Code section 52062(a)(1) or 52068(a)(1), as appropriate.
- b) If applicable, presented the local control and accountability plan to the English learner parent advisory committee, in accordance with Education Code section 52062(a)(2) or 52068(a)(2), as appropriate.
- c) Notified members of the public of the opportunity to submit comments regarding specific actions and expenditures proposed to be included in the local control and accountability plan in accordance with Education Code section 52062(a)(3) or 52068(a)(3), as appropriate.
- d) Held at least one public hearing in accordance with Education Code section 52062(b)(1) or 52068(b)(1), as appropriate.
- e) Adopted the local control and accountability plan in a public meeting in accordance with Education Code section 52062(b)(2) or 52068(b)(2), as appropriate.

Prompt 1: "A summary of the process used to engage educational partners and how this engagement was considered before finalizing the LCAP."

Describe the engagement process used by the LEA to involve educational partners in the development of the LCAP, including, at a minimum, describing how the LEA met its obligation to consult with all statutorily required educational partners as applicable to the type of LEA. A sufficient response to this prompt must include general information about the timeline of the process and meetings or other engagement strategies with educational partners. A response may also include information about an LEA's philosophical approach to engaging its educational partners.

Prompt 2: "A summary of the feedback provided by specific educational partners."

Describe and summarize the feedback provided by specific educational partners. A sufficient response to this prompt will indicate ideas, trends, or inputs that emerged from an analysis of the feedback received from educational partners.

Local Control and Accountability Plan InstructionsPage 59 of 23

Prompt 3: "A description of the aspects of the LCAP that were influenced by specific input from educational partners."

A sufficient response to this prompt will provide educational partners and the public with clear, specific information about how the engagement process influenced the development of the LCAP. The response must describe aspects of the LCAP that were influenced by or developed in response to the educational partner feedback described in response to Prompt 2. This may include a description of how the LEA prioritized requests of educational partners within the context of the budgetary resources available or otherwise prioritized areas of focus within the LCAP. For the purposes of this prompt, "aspects" of an LCAP that may have been influenced by educational partner input can include, but are not necessarily limited to:

- Inclusion of a goal or decision to pursue a Focus Goal (as described below)
- Inclusion of metrics other than the statutorily required metrics
- Determination of the desired outcome on one or more metrics
- Inclusion of performance by one or more student groups in the Measuring and Reporting Results subsection
- Inclusion of action(s) or a group of actions
- Elimination of action(s) or group of actions
- Changes to the level of proposed expenditures for one or more actions
- Inclusion of action(s) as contributing to increased or improved services for unduplicated students
- Determination of effectiveness of the specific actions to achieve the goal
- Determination of material differences in expenditures
- Determination of changes made to a goal for the ensuing LCAP year based on the annual update process
- Determination of challenges or successes in the implementation of actions

Goals and Actions

Purpose

Well-developed goals will clearly communicate to educational partners what the LEA plans to accomplish, what the LEA plans to do in order to accomplish the goal, and how the LEA will know when it has accomplished the goal. A goal statement, associated metrics and expected outcomes, and the actions included in the goal should be in alignment. The explanation for why the LEA included a goal is an opportunity for LEAs to clearly communicate to educational partners and the public why, among the various strengths and areas for improvement highlighted by performance data and strategies and actions that could be pursued, the LEA decided to pursue this goal, and the related metrics, expected outcomes, actions, and expenditures.

A well-developed goal can be focused on the performance relative to a metric or metrics for all students, a specific student group(s), narrowing performance gaps, or implementing programs or strategies expected to impact outcomes. LEAs should assess the performance of their student groups when developing goals and the related actions to achieve such goals.

Requirements and Instructions

LEAs should prioritize the goals, specific actions, and related expenditures included within the LCAP within one or more state priorities. LEAs should consider performance on the state and local indicators, including their locally collected and reported data for the local indicators that are included in the Dashboard in determining whether and how to prioritize its goals within the LCAP.

In order to support prioritization of goals, the LCAP template provides LEAs with the option of developing three different kinds of goals:

- Focus Goal: A Focus Goal is relatively more concentrated in scope and may focus on a fewer number of metrics to measure improvement. A Focus Goal statement will be time bound and make clear how the goal is to be measured.
- Broad Goal: A Broad Goal is relatively less concentrated in its scope and may focus on improving performance across a wide range of metrics.
- Maintenance of Progress Goal: A Maintenance of Progress Goal includes actions that may be ongoing without significant changes and allows an LEA to track performance on any metrics not addressed in the other goals of the LCAP.

At a minimum, the LCAP must address all LCFF priorities and associated metrics.

Focus Goal(s)

Goal Description: The description provided for a Focus Goal must be specific, measurable, and time bound. An LEA develops a Focus Goal to address areas of need that may require or benefit from a more specific and data intensive approach. The Focus Goal can explicitly reference the metric(s) by which achievement of the goal will be measured and the time frame according to which the LEA expects to achieve the goal.

Explanation of why the LEA has developed this goal: Explain why the LEA has chosen to prioritize this goal. An explanation must be based on Dashboard data or other locally collected data. LEAs must describe how the LEA identified this goal for focused attention, including relevant consultation with educational partners. LEAs are encouraged to promote transparency and understanding around the decision to pursue a focus goal.

Broad Goal

Goal Description: Describe what the LEA plans to achieve through the actions included in the goal. The description of a broad goal will be clearly aligned with the expected measurable outcomes included for the goal. The goal description organizes the actions and expected outcomes in a cohesive and consistent manner. A goal description is specific enough to be measurable in either quantitative or qualitative terms. A broad goal is not as specific as a focus goal. While it is specific enough to be measurable, there are many different metrics for measuring progress toward the goal.

Explanation of why the LEA has developed this goal: Explain why the LEA developed this goal and how the actions and metrics grouped together will help achieve the goal.

Maintenance of Progress Goal

Goal Description: Describe how the LEA intends to maintain the progress made in the LCFF State Priorities not addressed by the other goals in the LCAP. Use this type of goal to address the state priorities and applicable metrics not addressed within the other goals in the LCAP. The state priorities and metrics to be addressed in this section are those for which the LEA, in consultation with educational partners, has determined to maintain actions and monitor progress while focusing implementation efforts on the actions covered by other goals in the LCAP.

Explanation of why the LEA has developed this goal: Explain how the actions will sustain the progress exemplified by the related metrics.

Required Goals

In general, LEAs have flexibility in determining what goals to include in the LCAP and what those goals will address; however, beginning with the development of the 2022–23 LCAP, LEAs that meet certain criteria are required to include a specific goal in their LCAP.

Consistently low-performing student group(s) criteria: An LEA is eligible for Differentiated Assistance for three or more consecutive years based on the performance of the same student group or groups in the Dashboard. A list of the LEAs required to include a goal in the LCAP based on student group performance, and the student group(s) that lead to identification, may be found on the CDE's Local Control Funding Formula web page at https://www.cde.ca.gov/fg/aa/lc/.

- Consistently low-performing student group(s) goal requirement: An LEA meeting the consistently low-performing student group(s) criteria must include a goal in its LCAP focused on improving the performance of the student group or groups that led to the LEA's eligibility for Differentiated Assistance. This goal must include metrics, outcomes, actions, and expenditures specific to addressing the needs of, and improving outcomes for, this student group or groups. An LEA required to address multiple student groups is not required to have a goal to address each student group; however, each student group must be specifically addressed in the goal. This requirement may not be met by combining this required goal with another goal.
- **Goal Description:** Describe the outcomes the LEA plans to achieve to address the needs of, and improve outcomes for, the student group or groups that led to the LEA's eligibility for Differentiated Assistance.
- Explanation of why the LEA has developed this goal: Explain why the LEA is required to develop this goal, including identifying the student group(s) that lead to the LEA being required to develop this goal, how the actions and associated metrics included in this goal differ from previous efforts to improve outcomes for the student group(s), and why the LEA believes the actions, metrics, and expenditures included in this goal will help achieve the outcomes identified in the goal description.

Low-performing school(s) criteria: The following criteria only applies to a school district or COE with two or more schools; it does not apply to a single-school district. A school district or COE has one or more schools that, for two consecutive years, received the two lowest performance levels on all but one of the state indicators for which the school(s) receive performance levels in the Dashboard and the performance of the "All Students" student group for the LEA is at least one performance level higher in all of those indicators. A list of the LEAs required to include a goal in the LCAP based on school performance, and the school(s) that lead to identification, may be found on the CDE's Local Control Funding Formula web page at https://www.cde.ca.gov/fg/aa/lc/.

- Low-performing school(s) goal requirement: A school district or COE meeting the low-performing school(s) criteria must include a goal in its LCAP focusing on addressing the disparities in performance between the school(s) and the LEA as a whole. This goal must include metrics, outcomes, actions, and expenditures specific to addressing the needs of, and improving outcomes for, the students enrolled at the low-performing school or schools. An LEA required to address multiple schools is not required to have a goal to address each school; however, each school must be specifically addressed in the goal. This requirement may not be met by combining this goal with another goal.
- **Goal Description:** Describe what outcomes the LEA plans to achieve to address the disparities in performance between the students enrolled at the low-performing school(s) and the students enrolled at the LEA as a whole.
- Explanation of why the LEA has developed this goal: Explain why the LEA is required to develop this goal, including identifying the schools(s) that lead to the LEA being required to develop this goal; how the actions and associated metrics included in this goal differ from previous efforts to improve outcomes for the school(s); and why the LEA believes the actions, metrics, and expenditures included in this goal will help achieve the outcomes for students enrolled at the low-performing school or schools identified in the goal description.

Measuring and Reporting Results:

For each LCAP year, identify the metric(s) that the LEA will use to track progress toward the expected outcomes. LEAs are encouraged to identify metrics for specific student groups, as appropriate, including expected outcomes that would reflect narrowing of any existing performance gaps.

Include in the baseline column the most recent data associated with this metric available at the time of adoption of the LCAP for the first year of the three-year plan. LEAs may use data as reported on the 2019 Dashboard for the baseline of a metric only if that data represents the most recent available (e.g., high school graduation rate).

Using the most recent data available may involve reviewing data the LEA is preparing for submission to the California Longitudinal Pupil Achievement Data System (CALPADS) or data that the LEA has recently submitted to CALPADS. Because final 2020–21 outcomes on some metrics may not be computable at the time the 2021–24 LCAP is adopted (e.g., graduation rate, suspension rate), the most recent data available may include a point in time calculation taken each year on the same date for comparability purposes.

The baseline data shall remain unchanged throughout the three-year LCAP.

Complete the table as follows:

- Metric: Indicate how progress is being measured using a metric.
- **Baseline**: Enter the baseline when completing the LCAP for 2021–22. As described above, the baseline is the most recent data associated with a metric. Indicate the school year to which the data applies, consistent with the instructions above.
- Year 1 Outcome: When completing the LCAP for 2022–23, enter the most recent data available. Indicate the school year to which the data applies, consistent with the instructions above.
- Year 2 Outcome: When completing the LCAP for 2023–24, enter the most recent data available. Indicate the school year to which the data applies, consistent with the instructions above.
- Year 3 Outcome: When completing the LCAP for 2024–25, enter the most recent data available. Indicate the school year to which the data applies, consistent with the instructions above. The 2024–25 LCAP will be the first year in the next three-year cycle. Completing this column will be part of the Annual Update for that year.
- **Desired Outcome for 2023–24**: When completing the first year of the LCAP, enter the desired outcome for the relevant metric the LEA expects to achieve by the end of the 2023–24 LCAP year.

Timeline for completing the "Measuring and Reporting Results" part of the Goal.

Metric	Baseline	Year 1 Outcome	Year 2 Outcome	Year 3 Outcome	Desired Outcome for Year 3 (2023–24)
Enter information in this box when completing the LCAP for 2021–22 .	Enter information in this box when completing the LCAP for 2021–22 .	Enter information in this box when completing the LCAP for 2022–23 . Leave blank until then.	Enter information in this box when completing the LCAP for 2023–24 . Leave blank until then.	Enter information in this box when completing the LCAP for 2024–25 . Leave blank until then.	Enter information in this box when completing the LCAP for 2021–22 or when adding a new metric.

The metrics may be quantitative or qualitative; but at minimum, an LEA's LCAP must include goals that are measured using all of the applicable metrics for the related state priorities, in each LCAP year as applicable to the type of LEA. To the extent a state priority does not specify one or more metrics (e.g., implementation of state academic content and performance standards), the LEA must identify a metric to use within the LCAP. For these state priorities, LEAs are encouraged to use metrics based on or reported through the relevant self-reflection tool for local indicators within the Dashboard.

Actions: Enter the action number. Provide a short title for the action. This title will also appear in the action tables. Provide a description of the action. Enter the total amount of expenditures associated with this action. Budgeted expenditures from specific fund sources will be provided in the summary tables. Indicate whether the action contributes to meeting the increase or improved services requirement as described in the Increased or Improved Services section using a "Y" for Yes or an "N" for No. (**Note:** for each such action offered on an LEA-wide or schoolwide basis, the LEA will need to provide additional information in the Increased or Improved Summary Section to address the requirements in *California Code of Regulations*, Title 5 [5 *CCR*] Section 15496(b) in the Increased or Improved Services Section of the LCAP).

Actions for English Learners: School districts, COEs, and charter schools that have a numerically significant English learner student subgroup must include specific actions in the LCAP related to, at a minimum, the language acquisition programs, as defined in *EC* Section 306, provided to students and professional development activities specific to English learners.

Actions for Foster Youth: School districts, COEs, and charter schools that have a numerically significant Foster Youth student subgroup are encouraged to include specific actions in the LCAP designed to meet needs specific to Foster Youth students.

Goal Analysis:

Enter the LCAP Year.

Using actual annual measurable outcome data, including data from the Dashboard, analyze whether the planned actions were effective in achieving the goal. Respond to the prompts as instructed.

- Describe the overall implementation of the actions to achieve the articulated goal. Include a discussion of relevant challenges and successes experienced with the implementation process. This must include any instance where the LEA did not implement a planned action or implemented a planned action in a manner that differs substantively from how it was described in the adopted LCAP.
- Explain material differences between Budgeted Expenditures and Estimated Actual Expenditures and between the Planned Percentages
 of Improved Services and Estimated Actual Percentages of Improved Services, as applicable. Minor variances in expenditures or
 percentages do not need to be addressed, and a dollar-for-dollar accounting is not required.
- Describe the effectiveness of the specific actions to achieve the articulated goal as measured by the LEA. In some cases, not all actions in a goal will be intended to improve performance on all of the metrics associated with the goal. When responding to this prompt, LEAs

may assess the effectiveness of a single action or group of actions within the goal in the context of performance on a single metric or group of specific metrics within the goal that are applicable to the action(s). Grouping actions with metrics will allow for more robust analysis of whether the strategy the LEA is using to impact a specified set of metrics is working and increase transparency for educational partners. LEAs are encouraged to use such an approach when goals include multiple actions and metrics that are not closely associated.

• Describe any changes made to this goal, expected outcomes, metrics, or actions to achieve this goal as a result of this analysis and analysis of the data provided in the Dashboard or other local data, as applicable.

Increased or Improved Services for Foster Youth, English Learners, and Low-Income Students

Purpose

A well-written Increased or Improved Services section provides educational partners with a comprehensive description, within a single dedicated section, of how an LEA plans to increase or improve services for its unduplicated students in grades TK–12 as compared to all students in grades TK–12, as applicable, and how LEA-wide or schoolwide actions identified for this purpose meet regulatory requirements. Descriptions provided should include sufficient detail yet be sufficiently succinct to promote a broader understanding of educational partners to facilitate their ability to provide input. An LEA's description in this section must align with the actions included in the Goals and Actions section as contributing.

Requirements and Instructions

Projected LCFF Supplemental and/or Concentration Grants: Specify the amount of LCFF supplemental and concentration grant funds the LEA estimates it will receive in the coming year based on the number and concentration of low income, foster youth, and English learner students.

Projected Additional LCFF Concentration Grant (15 percent): Specify the amount of additional LCFF concentration grant add-on funding, as described in *EC* Section 42238.02, that the LEA estimates it will receive in the coming year.

Projected Percentage to Increase or Improve Services for the Coming School Year: Specify the estimated percentage by which services for unduplicated pupils must be increased or improved as compared to the services provided to all students in the LCAP year as calculated pursuant to 5 CCR Section 15496(a)(7).

LCFF Carryover — Percentage: Specify the LCFF Carryover — Percentage identified in the LCFF Carryover Table. If a carryover percentage is not identified in the LCFF Carryover Table, specify a percentage of zero (0.00%).

Local Control and Accountability Plan InstructionsPage 66 of 23

LCFF Carryover — Dollar: Specify the LCFF Carryover — Dollar amount identified in the LCFF Carryover Table. If a carryover amount is not identified in the LCFF Carryover Table, specify an amount of zero (\$0).

Total Percentage to Increase or Improve Services for the Coming School Year: Add the Projected Percentage to Increase or Improve Services for the Coming School Year and the Proportional LCFF Required Carryover Percentage and specify the percentage. This is the LEAs percentage by which services for unduplicated pupils must be increased or improved as compared to the services provided to all students in the LCAP year, as calculated pursuant to 5 CCR Section 15496(a)(7).

Required Descriptions:

For each action being provided to an entire school, or across the entire school district or COE, an explanation of (1) how the needs of foster youth, English learners, and low-income students were considered first, and (2) how these actions are effective in meeting the goals for these students.

For each action included in the Goals and Actions section as contributing to the increased or improved services requirement for unduplicated pupils and provided on an LEA-wide or schoolwide basis, the LEA must include an explanation consistent with 5 *CCR* Section 15496(b). For any such actions continued into the 2021–24 LCAP from the 2017–2020 LCAP, the LEA must determine whether or not the action was effective as expected, and this determination must reflect evidence of outcome data or actual implementation to date.

Principally Directed and Effective: An LEA demonstrates how an action is principally directed towards and effective in meeting the LEA's goals for unduplicated students when the LEA explains how:

- It considers the needs, conditions, or circumstances of its unduplicated pupils;
- The action, or aspect(s) of the action (including, for example, its design, content, methods, or location), is based on these considerations; and
- The action is intended to help achieve an expected measurable outcome of the associated goal.

As such, the response provided in this section may rely on a needs assessment of unduplicated students.

Conclusory statements that a service will help achieve an expected outcome for the goal, without an explicit connection or further explanation as to how, are not sufficient. Further, simply stating that an LEA has a high enrollment percentage of a specific student group or groups does not meet the increase or improve services standard because enrolling students is not the same as serving students.

For example, if an LEA determines that low-income students have a significantly lower attendance rate than the attendance rate for all students, it might justify LEA-wide or schoolwide actions to address this area of need in the following way:

After assessing the needs, conditions, and circumstances of our low-income students, we learned that the attendance rate of our low-income students is 7 percent lower than the attendance rate for all students. (Needs, Conditions, Circumstances [Principally Directed])

In order to address this condition of our low-income students, we will develop and implement a new attendance program that is designed to address some of the major causes of absenteeism, including lack of reliable transportation and food, as well as a school climate that does not emphasize the importance of attendance. Goal N, Actions X, Y, and Z provide additional transportation and nutritional resources as well as a districtwide educational campaign on the benefits of high attendance rates. (Contributing Action[s])

These actions are being provided on an LEA-wide basis and we expect/hope that all students with less than a 100 percent attendance rate will benefit. However, because of the significantly lower attendance rate of low-income students, and because the actions meet needs most associated with the chronic stresses and experiences of a socio-economically disadvantaged status, we expect that the attendance rate for our low-income students will increase significantly more than the average attendance rate of all other students. (Measurable Outcomes [Effective In])

COEs and Charter Schools: Describe how actions included as contributing to meeting the increased or improved services requirement on an LEA-wide basis are principally directed to and effective in meeting its goals for unduplicated pupils in the state and any local priorities as described above. In the case of COEs and charter schools, schoolwide and LEA-wide are considered to be synonymous.

For School Districts Only:

Actions Provided on an LEA-Wide Basis:

Unduplicated Percentage > 55 percent: For school districts with an unduplicated pupil percentage of 55 percent or more, describe how these actions are principally directed to and effective in meeting its goals for unduplicated pupils in the state and any local priorities as described above.

Unduplicated Percentage < 55 percent: For school districts with an unduplicated pupil percentage of less than 55 percent, describe how these actions are principally directed to and effective in meeting its goals for unduplicated pupils in the state and any local priorities. Also describe how the actions **are the most effective use of the funds** to meet these goals for its unduplicated pupils. Provide the basis for this determination, including any alternatives considered, supporting research, experience, or educational theory.

Actions Provided on a Schoolwide Basis:

School Districts must identify in the description those actions being funded and provided on a schoolwide basis, and include the required description supporting the use of the funds on a schoolwide basis.

Local Control and Accountability Plan InstructionsPage 68 of 23

For schools with 40 percent or more enrollment of unduplicated pupils: Describe how these actions are principally directed to and effective in meeting its goals for its unduplicated pupils in the state and any local priorities.

For school districts expending funds on a schoolwide basis at a school with less than 40 percent enrollment of unduplicated pupils: Describe how these actions are principally directed to and how the actions are the most effective use of the funds to meet its goals for foster youth, English learners, and low-income students in the state and any local priorities.

A description of how services for foster youth, English learners, and low-income students are being increased or improved by the percentage required.

Consistent with the requirements of 5 *CCR* Section 15496, describe how services provided for unduplicated pupils are increased or improved by at least the percentage calculated as compared to the services provided for all students in the LCAP year. To improve services means to grow services in quality and to increase services means to grow services in quantity. Services are increased or improved by those actions in the LCAP that are included in the Goals and Actions section as contributing to the increased or improved services requirement, whether they are provided on an LEA-wide or schoolwide basis or provided on a limited basis to unduplicated students. A limited action is an action that only serves foster youth, English learners, and/or low-income students. This description must address how these action(s) are expected to result in the required proportional increase or improvement in services for unduplicated pupils as compared to the services the LEA provides to all students for the relevant LCAP year.

For any action contributing to meeting the increased or improved services requirement that is associated with a Planned Percentage of Improved Services in the Contributing Summary Table rather than an expenditure of LCFF funds, describe the methodology that was used to determine the contribution of the action towards the proportional percentage. See the instructions for determining the Planned Percentage of Improved Services for information on calculating the Percentage of Improved Services.

A description of the plan for how the additional concentration grant add-on funding identified above will be used to increase the number of staff providing direct services to students at schools that have a high concentration (above 55 percent) of foster youth, English learners, and low-income students, as applicable.

An LEA that receives the additional concentration grant add-on described in *EC* Section 42238.02 is required to demonstrate how it is using these funds to increase the number of staff who provide direct services to students at schools with an enrollment of unduplicated students that is greater than 55 percent as compared to the number of staff who provide direct services to students at schools with an enrollment of unduplicated students that is equal to or less than 55 percent. The staff who provide direct services to students must be certificated staff and/or classified staff employed by the LEA; classified staff includes custodial staff.

Provide the following descriptions, as applicable to the LEA:

An LEA that does not receive a concentration grant or the concentration grant add-on must indicate that a response to this prompt is not applicable.

Identify the goal and action numbers of the actions in the LCAP that the LEA is implementing to meet the requirement to increase the number of staff who provide direct services to students at schools with an enrollment of unduplicated students that is greater than 55 percent.

An LEA that does not have comparison schools from which to describe how it is using the concentration grant add-on funds, such as an LEA that only has schools with an enrollment of unduplicated students that is greater than 55 percent, must describe how it is using the funds to increase the number of credentialed staff, classified staff, or both, including custodial staff, who provide direct services to students at selected schools and the criteria used to determine which schools require additional staffing support.

In the event that an additional concentration grant add-on is not sufficient to increase staff providing direct services to students at a school with an enrollment of unduplicated students that is greater than 55 percent, the LEA must describe how it is using the funds to retain staff providing direct services to students at a school with an enrollment of unduplicated students that is greater than 55 percent.

Complete the table as follows:

- Provide the staff-to-student ratio of classified staff providing direct services to students with a concentration of unduplicated students that is 55 percent or less and the staff-to-student ratio of classified staff providing direct services to students at schools with a concentration of unduplicated students that is greater than 55 percent, as applicable to the LEA. The LEA may group its schools by grade span (Elementary, Middle/Junior High, and High Schools), as applicable to the LEA. The staff-to-student ratio must be based on the number of full time equivalent (FTE) staff and the number of enrolled students as counted on the first Wednesday in October of each year.
- Provide the staff-to-student ratio of certificated staff providing direct services to students at schools with a concentration of unduplicated students that is 55 percent or less and the staff-to-student ratio of certificated staff providing direct services to students at schools with a concentration of unduplicated students that is greater than 55 percent, as applicable to the LEA. The LEA may group its schools by grade span (Elementary, Middle/Junior High, and High Schools), as applicable to the LEA. The staff-to-student ratio must be based on the number of FTE staff and the number of enrolled students as counted on the first Wednesday in October of each year.

Action Tables

Complete the Data Entry Table for each action in the LCAP. The information entered into this table will automatically populate the other Action Tables. Information is only entered into the Data Entry Table, the Annual Update Table, the Contributing Actions Annual Update Table, and the LCFF Carryover Table. With the exception of the Data Entry Table, the word "input" has been added to column headers to aid in identifying the column(s) where information will be entered. Information is not entered on the remaining Action tables.

The following tables are required to be included as part of the LCAP adopted by the local governing board or governing body:

- Table 1: Total Planned Expenditures Table (for the coming LCAP Year)
- Table 2: Contributing Actions Table (for the coming LCAP Year)
- Table 3: Annual Update Table (for the current LCAP Year)
- Table 4: Contributing Actions Annual Update Table (for the current LCAP Year)
- Table 5: LCFF Carryover Table (for the current LCAP Year)

Note: The coming LCAP Year is the year that is being planned for, while the current LCAP year is the current year of implementation. For example, when developing the 2022–23 LCAP, 2022–23 will be the coming LCAP Year and 2021–22 will be the current LCAP Year.

Data Entry Table

The Data Entry Table may be included in the LCAP as adopted by the local governing board or governing body, but is not required to be included. In the Data Entry Table, input the following information for each action in the LCAP for that applicable LCAP year:

- LCAP Year: Identify the applicable LCAP Year.
- 1. Projected LCFF Base Grant: Provide the total amount of LCFF funding the LEA estimates it will receive for the coming school year, excluding the supplemental and concentration grants and the add-ons for the Targeted Instructional Improvement Grant Program and the Home to School Transportation Program, pursuant to 5 CCR Section 15496(a)(8).

See *EC* sections 2574 (for COEs) and 42238.02 (for school districts and charter schools), as applicable, for LCFF apportionment calculations.

- 2. Projected LCFF Supplemental and/or Concentration Grants: Provide the total amount of LCFF supplemental and concentration
 grants the LEA estimates it will receive on the basis of the number and concentration of unduplicated students for the coming school
 year.
- 3. Projected Percentage to Increase or Improve Services for the Coming School Year: This percentage will not be entered; it is
 calculated based on the Projected LCFF Base Grant and the Projected LCFF Supplemental and/or Concentration Grants, pursuant to 5
 CCR Section 15496(a)(8). This is the percentage by which services for unduplicated pupils must be increased or improved as compared
 to the services provided to all students in the coming LCAP year.
- LCFF Carryover Percentage: Specify the LCFF Carryover Percentage identified in the LCFF Carryover Table from the prior LCAP year. If a carryover percentage is not identified in the LCFF Carryover Table, specify a percentage of zero (0.00%).

- Total Percentage to Increase or Improve Services for the Coming School Year: This percentage will not be entered; it is calculated based on the Projected Percentage to Increase or Improve Services for the Coming School Year and the LCFF Carryover Percentage. This is the percentage by which the LEA must increase or improve services for unduplicated pupils as compared to the services provided to all students in the coming LCAP year.
- **Goal #**: Enter the LCAP Goal number for the action.
- Action #: Enter the action's number as indicated in the LCAP Goal.
- Action Title: Provide a title of the action.
- **Student Group(s)**: Indicate the student group or groups who will be the primary beneficiary of the action by entering "All," or by entering a specific student group or groups.
- Contributing to Increased or Improved Services?: Type "Yes" if the action is included as contributing to meeting the increased or improved services; OR, type "No" if the action is not included as contributing to meeting the increased or improved services.
- If "Yes" is entered into the Contributing column, then complete the following columns:
 - Scope: The scope of an action may be LEA-wide (i.e., districtwide, countywide, or charterwide), schoolwide, or limited. An action that is LEA-wide in scope upgrades the entire educational program of the LEA. An action that is schoolwide in scope upgrades the entire educational program of a single school. An action that is limited in its scope is an action that serves only one or more unduplicated student groups.
 - Unduplicated Student Group(s): Regardless of scope, contributing actions serve one or more unduplicated student groups.
 Indicate one or more unduplicated student groups for whom services are being increased or improved as compared to what all students receive.
 - Location: Identify the location where the action will be provided. If the action is provided to all schools within the LEA, the LEA must indicate "All Schools." If the action is provided to specific schools within the LEA or specific grade spans only, the LEA must enter "Specific Schools" or "Specific Grade Spans." Identify the individual school or a subset of schools or grade spans (e.g., all high schools or grades transitional kindergarten through grade five), as appropriate.
- **Time Span**: Enter "ongoing" if the action will be implemented for an indeterminate period of time. Otherwise, indicate the span of time for which the action will be implemented. For example, an LEA might enter "1 Year," or "2 Years," or "6 Months."
- **Total Personnel**: Enter the total amount of personnel expenditures utilized to implement this action.

- **Total Non-Personnel**: This amount will be automatically calculated based on information provided in the Total Personnel column and the Total Funds column.
- LCFF Funds: Enter the total amount of LCFF funds utilized to implement this action, if any. LCFF funds include all funds that make up an LEA's total LCFF target (i.e., base grant, grade span adjustment, supplemental grant, concentration grant, Targeted Instructional Improvement Block Grant, and Home-To-School Transportation).
 - Note: For an action to contribute towards meeting the increased or improved services requirement it must include some measure of LCFF funding. The action may also include funding from other sources, however the extent to which an action contributes to meeting the increased or improved services requirement is based on the LCFF funding being used to implement the action.
- Other State Funds: Enter the total amount of Other State Funds utilized to implement this action, if any.
- Local Funds: Enter the total amount of Local Funds utilized to implement this action, if any.
- Federal Funds: Enter the total amount of Federal Funds utilized to implement this action, if any.
- Total Funds: This amount is automatically calculated based on amounts entered in the previous four columns.
- **Planned Percentage of Improved Services**: For any action identified as contributing, being provided on a Limited basis to unduplicated students, and that does not have funding associated with the action, enter the planned quality improvement anticipated for the action as a percentage rounded to the nearest hundredth (0.00%). A limited action is an action that only serves foster youth, English learners, and/or low-income students.
 - As noted in the instructions for the Increased or Improved Services section, when identifying a Planned Percentage of Improved Services, the LEA must describe the methodology that it used to determine the contribution of the action towards the proportional percentage. The percentage of improved services for an action corresponds to the amount of LCFF funding that the LEA estimates it would expend to implement the action if it were funded.

For example, an LEA determines that there is a need to analyze data to ensure that instructional aides and expanded learning providers know what targeted supports to provide to students who are foster youth. The LEA could implement this action by hiring additional staff to collect and analyze data and to coordinate supports for students, which the LEA estimates would cost \$165,000. Instead, the LEA chooses to utilize a portion of existing staff time to analyze data relating to students who are foster youth. This analysis will then be shared with site principals who will use the data to coordinate services provided by instructional assistants and expanded learning providers to target support to students. In this example, the LEA would divide the estimated cost of \$165,000 by the amount of LCFF Funding identified in the Data Entry Table and then convert the quotient to a percentage. This percentage is the Planned Percentage of Improved Service for the action.

Contributing Actions Table

As noted above, information will not be entered in the Contributing Actions Table; however, the 'Contributing to Increased or Improved Services?' column will need to be checked to ensure that only actions with a "Yes" are displaying. If actions with a "No" are displayed or if actions that are contributing are not displaying in the column, use the drop-down menu in the column header to filter only the "Yes" responses.

Annual Update Table

In the Annual Update Table, provide the following information for each action in the LCAP for the relevant LCAP year:

• Estimated Actual Expenditures: Enter the total estimated actual expenditures to implement this action, if any.

Contributing Actions Annual Update Table

In the Contributing Actions Annual Update Table, check the 'Contributing to Increased or Improved Services?' column to ensure that only actions with a "Yes" are displaying. If actions with a "No" are displayed or if actions that are contributing are not displaying in the column, use the drop-down menu in the column header to filter only the "Yes" responses. Provide the following information for each contributing action in the LCAP for the relevant LCAP year:

- 6. Estimated Actual LCFF Supplemental and/or Concentration Grants: Provide the total amount of LCFF supplemental and concentration grants the LEA estimates it will actually receive based on of the number and concentration of unduplicated students in the current school year.
- Estimated Actual Expenditures for Contributing Actions: Enter the total estimated actual expenditure of LCFF funds used to implement this action, if any.
- Estimated Actual Percentage of Improved Services: For any action identified as contributing, being provided on a Limited basis only to unduplicated students, and that does not have funding associated with the action, enter the total estimated actual quality improvement anticipated for the action as a percentage rounded to the nearest hundredth (0.00%).
 - o Building on the example provided above for calculating the Planned Percentage of Improved Services, the LEA in the example implements the action. As part of the annual update process, the LEA reviews implementation and student outcome data and determines that the action was implemented with fidelity and that outcomes for foster youth students improved. The LEA reviews the original estimated cost for the action and determines that had it hired additional staff to collect and analyze data and to coordinate supports for students that estimated actual cost would have been \$169,500 due to a cost of living adjustment. The LEA would divide the estimated actual cost of \$169,500 by the amount of LCFF Funding identified in the Data Entry Table and then convert the quotient to a percentage. This percentage is the Estimated Actual Percentage of Improved Services for the action.

LCFF Carryover Table

- 9. Estimated Actual LCFF Base Grant: Provide the total amount of LCFF funding the LEA estimates it will receive for the current school year, excluding the supplemental and concentration grants and the add-ons for the Targeted Instructional Improvement Grant Program and the Home to School Transportation Program, pursuant to 5 *CCR* Section 15496(a)(8).
- **10. Total Percentage to Increase or Improve Services for the Current School Year:** This percentage will not be entered. The percentage is calculated based on the amounts of the Estimated Actual LCFF Base Grant (9) and the Estimated Actual LCFF Supplemental and/or Concentration Grants (6), pursuant to 5 *CCR* Section 15496(a)(8), plus the LCFF Carryover Percentage from the prior year. This is the percentage by which services for unduplicated pupils must be increased or improved as compared to the services provided to all students in the current LCAP year.

Calculations in the Action Tables

To reduce the duplication of effort of LEAs, the Action Tables include functionality such as pre-population of fields and cells based on the information provided in the Data Entry Table, the Annual Update Summary Table, and the Contributing Actions Table. For transparency, the functionality and calculations used are provided below.

Contributing Actions Table

- 4. Total Planned Contributing Expenditures (LCFF Funds)
 - o This amount is the total of the Planned Expenditures for Contributing Actions (LCFF Funds) column
- 5. Total Planned Percentage of Improved Services
 - o This percentage is the total of the Planned Percentage of Improved Services column
- Planned Percentage to Increase or Improve Services for the coming school year (4 divided by 1, plus 5)
 - o This percentage is calculated by dividing the Total Planned Contributing Expenditures (4) by the Projected LCFF Base Grant (1), converting the quotient to a percentage, and adding it to the Total Planned Percentage of Improved Services (5).

Contributing Actions Annual Update Table

Pursuant to *EC* Section 42238.07(c)(2), if the Total Planned Contributing Expenditures (4) is less than the Estimated Actual LCFF Supplemental and Concentration Grants (6), the LEA is required to calculate the difference between the Total Planned Percentage of Improved Services (5) and the Total Estimated Actual Percentage of Improved Services (7). If the Total Planned Contributing Expenditures (4) is equal to or greater

than the Estimated Actual LCFF Supplemental and Concentration Grants (6), the Difference Between Planned and Estimated Actual Percentage of Improved Services will display "Not Required."

- 6. Estimated Actual LCFF Supplemental and Concentration Grants
 - o This is the total amount of LCFF supplemental and concentration grants the LEA estimates it will actually receive based on of the number and concentration of unduplicated students in the current school year.
- 4. Total Planned Contributing Expenditures (LCFF Funds)
 - o This amount is the total of the Last Year's Planned Expenditures for Contributing Actions (LCFF Funds)
- 7. Total Estimated Actual Expenditures for Contributing Actions
 - o This amount is the total of the Estimated Actual Expenditures for Contributing Actions (LCFF Funds)
- Difference Between Planned and Estimated Actual Expenditures for Contributing Actions (Subtract 7 from 4)
 - o This amount is the Total Estimated Actual Expenditures for Contributing Actions (7) subtracted from the Total Planned Contributing Expenditures (4)
- 5. Total Planned Percentage of Improved Services (%)
 - o This amount is the total of the Planned Percentage of Improved Services column
- 8. Total Estimated Actual Percentage of Improved Services (%)
 - o This amount is the total of the Estimated Actual Percentage of Improved Services column
- Difference Between Planned and Estimated Actual Percentage of Improved Services (Subtract 5 from 8)
 - o This amount is the Total Planned Percentage of Improved Services (5) subtracted from the Total Estimated Actual Percentage of Improved Services (8)

LCFF Carryover Table

10. Total Percentage to Increase or Improve Services for the Current School Year (6 divided by 9 + Carryover %)

- o This percentage is the Estimated Actual LCFF Supplemental and/or Concentration Grants (6) divided by the Estimated Actual LCFF Base Grant (9) plus the LCFF Carryover Percentage from the prior year.
- 11. Estimated Actual Percentage of Increased or Improved Services (7 divided by 9, plus 8)
 - o This percentage is the Total Estimated Actual Expenditures for Contributing Actions (7) divided by the LCFF Funding (9), then converting the quotient to a percentage and adding the Total Estimated Actual Percentage of Improved Services (8).
- 12. LCFF Carryover Dollar Amount LCFF Carryover (Subtract 11 from 10 and multiply by 9)
 - o If the Estimated Actual Percentage of Increased or Improved Services (11) is less than the Estimated Actual Percentage to Increase or Improve Services (10), the LEA is required to carry over LCFF funds.

The amount of LCFF funds is calculated by subtracting the Estimated Actual Percentage to Increase or Improve Services (11) from the Estimated Actual Percentage of Increased or Improved Services (10) and then multiplying by the Estimated Actual LCFF Base Grant (9). This amount is the amount of LCFF funds that is required to be carried over to the coming year.

- 13. LCFF Carryover Percentage (12 divided by 9)
 - o This percentage is the unmet portion of the Percentage to Increase or Improve Services that the LEA must carry over into the coming LCAP year. The percentage is calculated by dividing the LCFF Carryover (12) by the LCFF Funding (9).

California Department of Education January 2022